Lecture 8: Attention and Transformers

Fei-Fei Li, Ehsan Adeli, Zane Durante

Lecture 9 - 1

April 25, 2024

Administrative

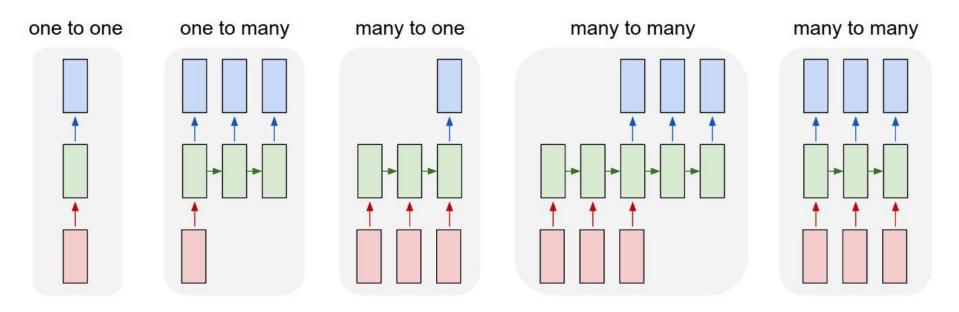
- Assignment 2 due 05/06
- Discussion section tomorrow
 - Covering PyTorch, the main deep learning framework used by AI researchers + what we recommend for your projects!

Lecture 9 -

2

<u>April 25, 2024</u>

Last Time: Recurrent Neural Networks

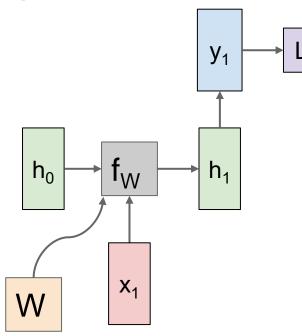


Fei-Fei Li, Ehsan Adeli, Zane Durante

Lecture 9 - 3

April 25, 2024

Last Time: Variable length computation graph with shared weights

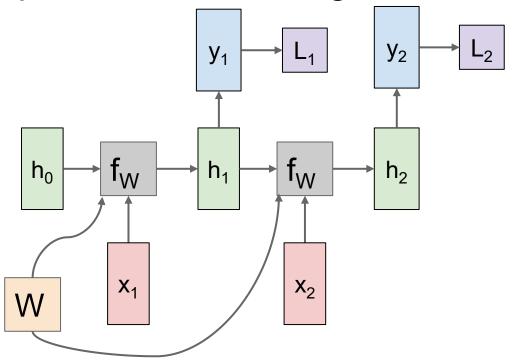


Fei-Fei Li, Ehsan Adeli, Zane Durante

Lecture 9 - 4



Last Time: Variable length computation graph with shared weights

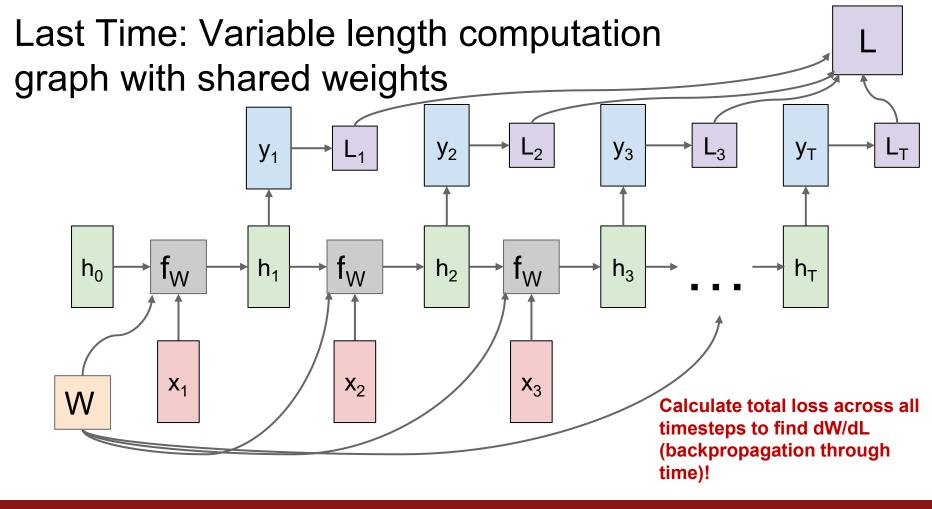


W is reused (recurrently)!

Fei-Fei Li, Ehsan Adeli, Zane Durante

Lecture 9 - 5

April 25, 2024



Fei-Fei Li, Ehsan Adeli, Zane Durante

Lecture 9 - 6 A

April 25, 2024

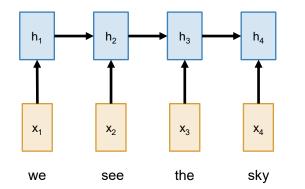
Sequence to Sequence with RNNs: Encoder - Decoder

Input: Sequence $x_1, ..., x_T$ **Output**: Sequence $y_1, ..., y_{T'}$ A motivating example for today's discussion – machine translation! English \rightarrow Italian

Lecture 9 -

<u>April 25, 2024</u>

Encoder:
$$h_t = f_W(x_t, h_{t-1})$$



Sutskever et al, "Sequence to sequence learning with neural networks", NeurIPS 2014

Input: Sequence $x_1, ..., x_T$ **Output**: Sequence $y_1, ..., y_{T'}$

Encoder: $h_t = f_W(x_t, h_{t-1})$ From final hidden state predict: **Initial decoder state** s_0 **Context vector** c (often c=h_T)

Lecture 9 -

8

<u>April 25, 2024</u>

 $\begin{array}{c} h_1 \\ \hline h_2 \\ \hline h_3 \\ \hline h_4 \\$

Sutskever et al, "Sequence to sequence learning with neural networks", NeurIPS 2014

Input: Sequence $x_1, \dots x_T$ **Output**: Sequence $y_1, ..., y_{T'}$ vediamo From final hidden state predict: Y₁ **Initial decoder state** s₀ **Encoder:** $h_t = f_W(x_t, h_{t-1})$ **Context vector** c (often $c=h_{\tau}$) h₂ h₃ h_4 h₁ s_0 S₁ С X_4 X₁ X_2 X_3 **y**₀ [START] the skv we see

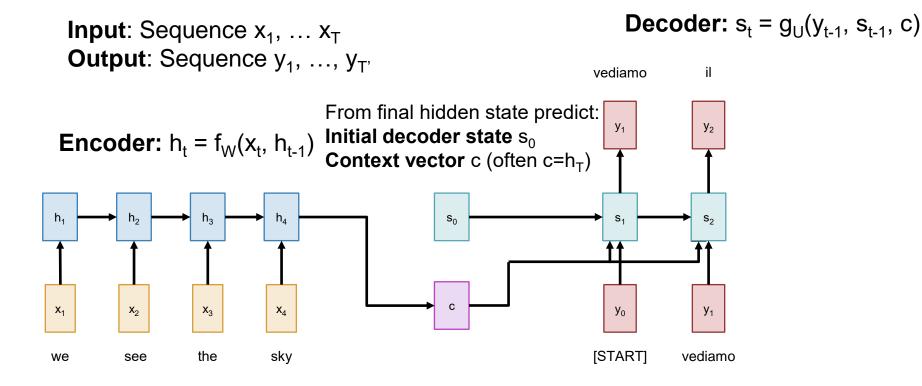
Decoder: $s_t = g_U(y_{t-1}, s_{t-1}, c)$

Lecture 9 -

9

<u>April 25, 2024</u>

Sutskever et al, "Sequence to sequence learning with neural networks", NeurIPS 2014

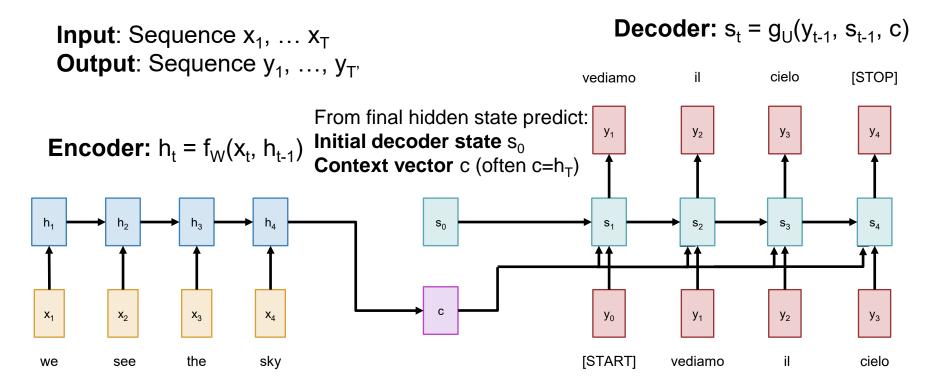


Sutskever et al, "Sequence to sequence learning with neural networks", NeurIPS 2014

Fei-Fei Li, Ehsan Adeli, Zane Durante

Lecture 9 - 10

<u>April 25, 2024</u>

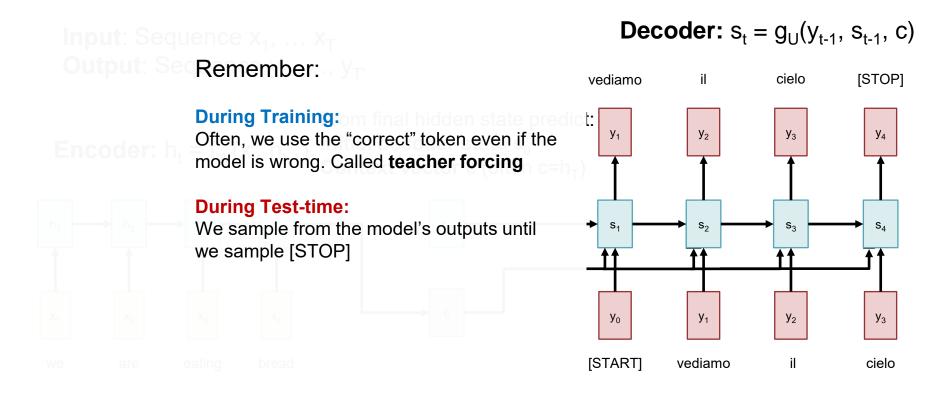


Sutskever et al, "Sequence to sequence learning with neural networks", NeurIPS 2014

Fei-Fei Li, Ehsan Adeli, Zane Durante

Lecture 9 - <u>11</u>

<u>April 25, 2024</u>

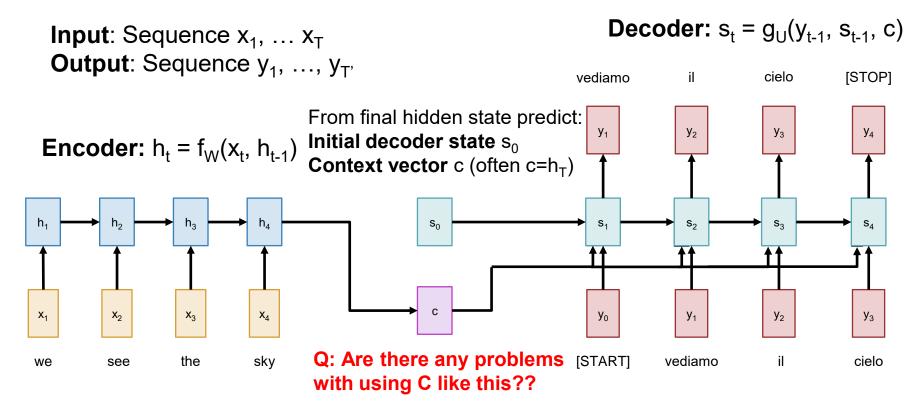


Lecture 9 -

Sutskever et al. "Sequence to sequence learning with neural networks". NeurIPS 2014

Fei-Fei Li, Ehsan Adeli, Zane Durante

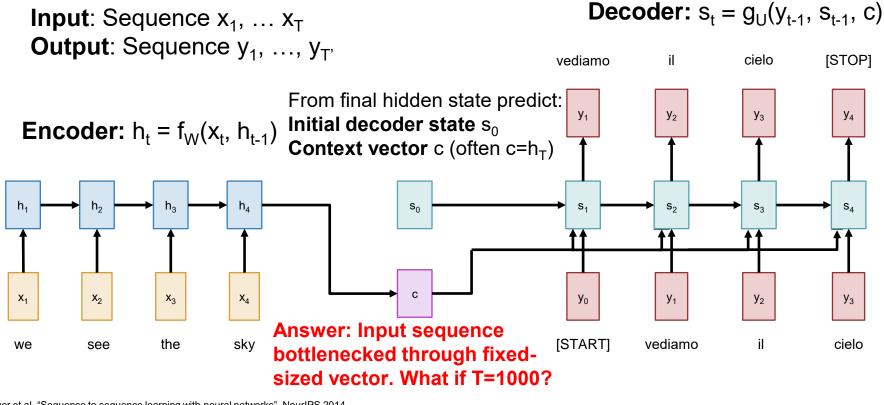
12 April 25, 2024



Sutskever et al, "Sequence to sequence learning with neural networks", NeurIPS 2014

Fei-Fei Li, Ehsan Adeli, Zane Durante

Lecture 9 - 13 April 25, 2024

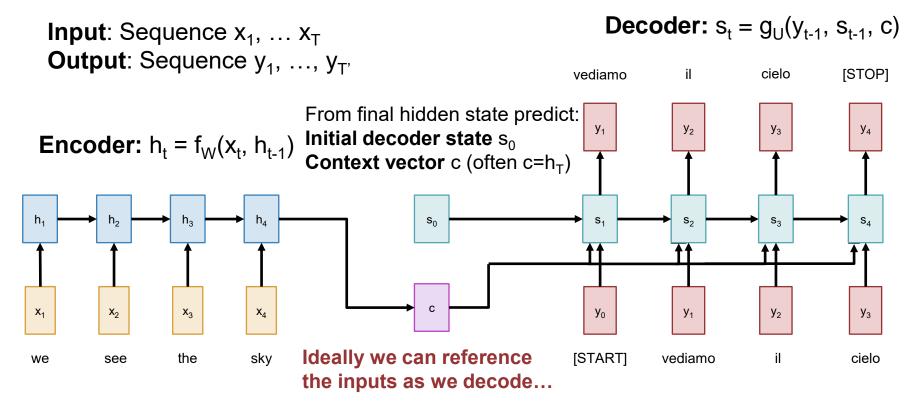


Lecture 9 -

- 14

<u>April 25, 2024</u>

Sutskever et al, "Sequence to sequence learning with neural networks", NeurIPS 2014



Lecture 9 -

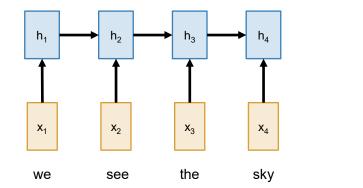
-15

<u>April 25, 2024</u>

Sutskever et al, "Sequence to sequence learning with neural networks", NeurIPS 2014

Input: Sequence $x_1, ..., x_T$ **Output**: Sequence $y_1, ..., y_{T'}$

Encoder: $h_t = f_W(x_t, h_{t-1})$ From final hidden state: Initial decoder state s_0





Lecture 9 -

16

<u>April 25, 2024</u>

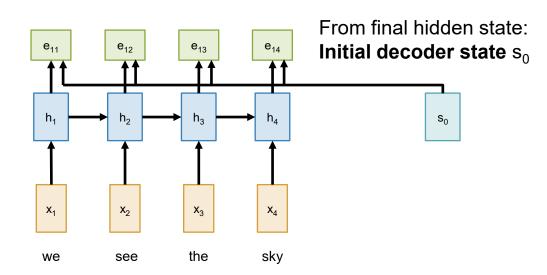
Bahdanau et al, "Neural machine translation by jointly learning to align and translate", ICLR 2015

Lecture 9 -

17

Compute (scalar) **alignment scores** $e_{t,i} = f_{att}(s_{t-1}, h_i)$ (f_{att} is a Linear Layer)

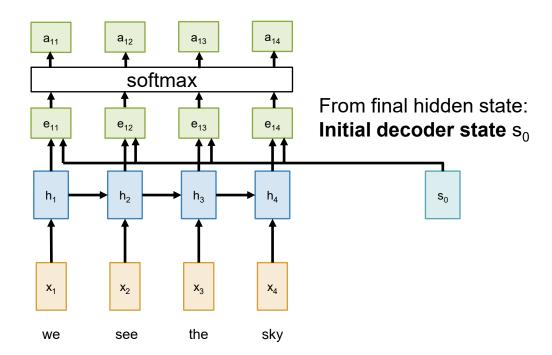
<u>April 25, 2024</u>



Bahdanau et al, "Neural machine translation by jointly learning to align and translate", ICLR 2015

Lecture 9 -

18

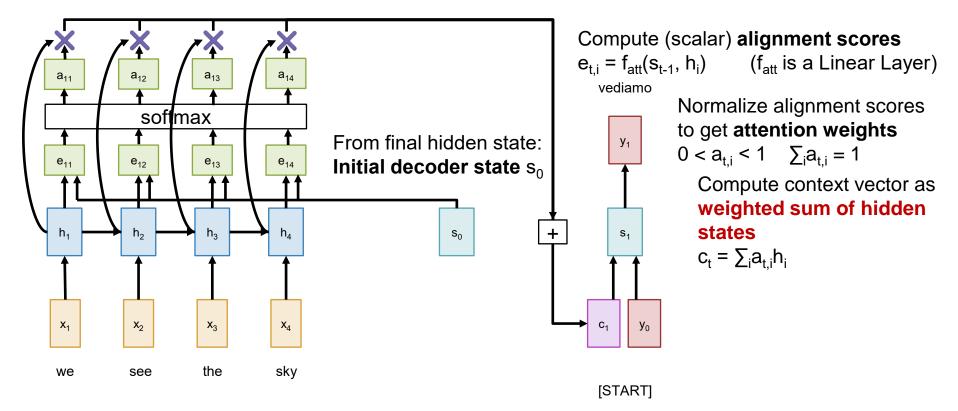


Compute (scalar) **alignment scores** $e_{t,i} = f_{att}(s_{t-1}, h_i)$ (f_{att} is a Linear Layer)

> Normalize alignment scores to get **attention weights** $0 < a_{t,i} < 1 \quad \sum_{i} a_{t,i} = 1$

> > <u>April 25, 2024</u>

Bahdanau et al, "Neural machine translation by jointly learning to align and translate", ICLR 2015

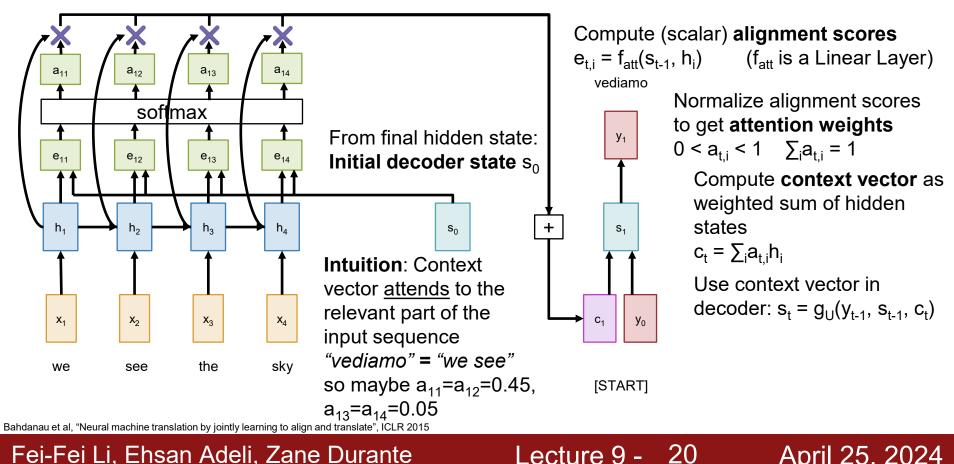


Lecture 9 -

19

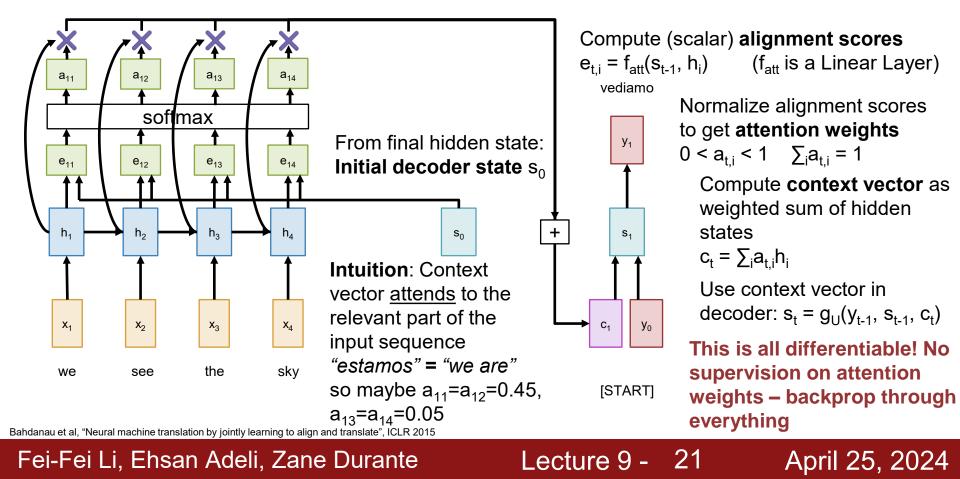
<u>April 25, 2024</u>

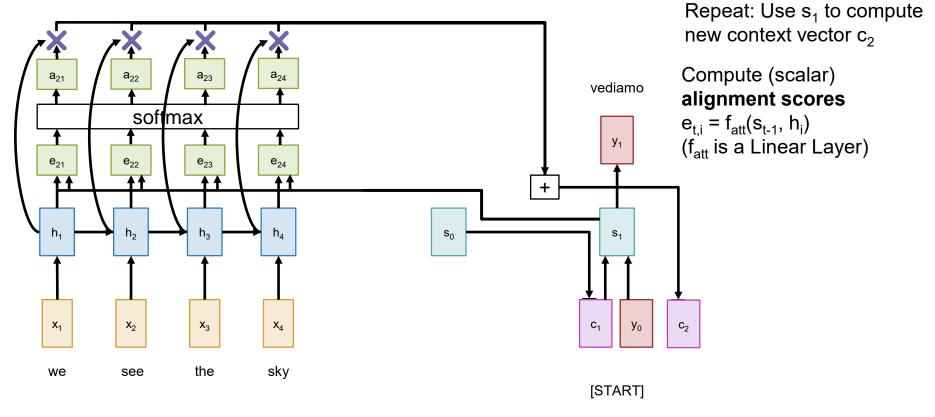
Bahdanau et al, "Neural machine translation by jointly learning to align and translate", ICLR 2015



- 20

April 25, 2024

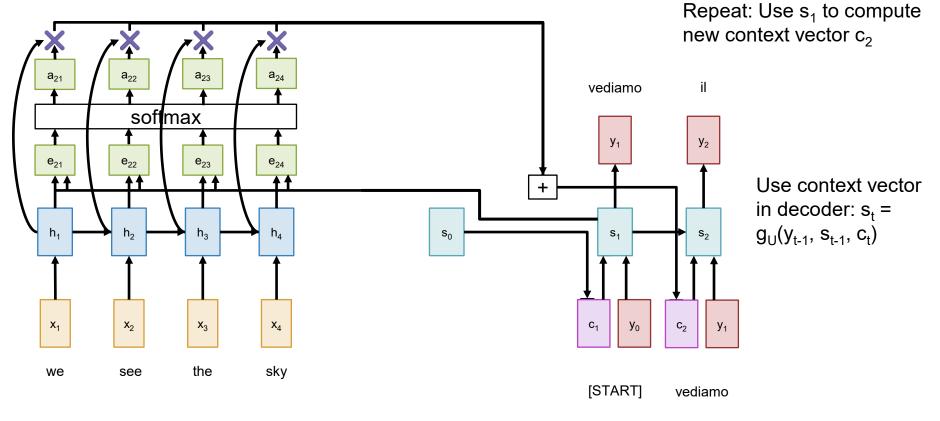




Lecture 9 - 22

<u>April 25, 2024</u>

Bahdanau et al, "Neural machine translation by jointly learning to align and translate", ICLR 2015

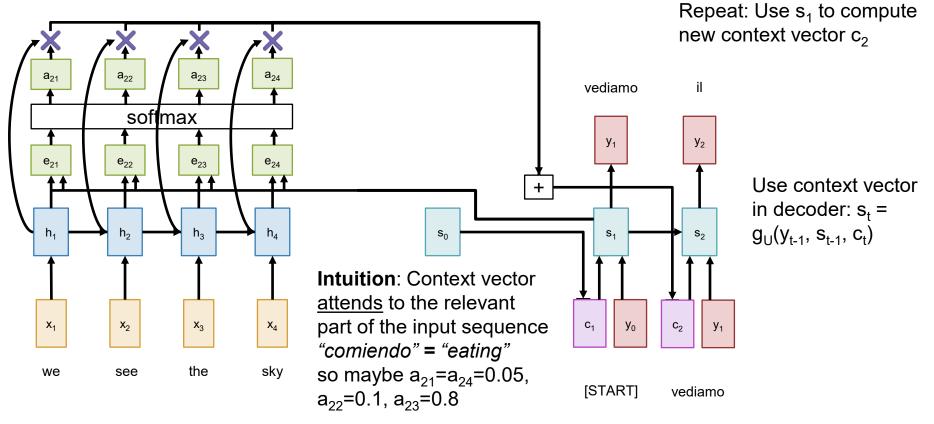


Lecture 9 -

- 23

<u>April 25, 2024</u>

Bahdanau et al, "Neural machine translation by jointly learning to align and translate", ICLR 2015



Bahdanau et al, "Neural machine translation by jointly learning to align and translate", ICLR 2015

Fei-Fei Li, Ehsan Adeli, Zane Durante

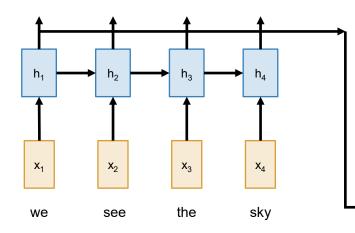
Lecture 9 - 24

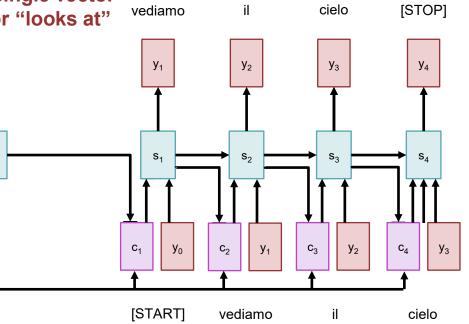
<u>April 25, 2024</u>

 S_0

Use a different context vector in each timestep of decoder

- Input sequence not bottlenecked through single vector
- At each timestep of decoder, context vector "looks at" different parts of the input sequence





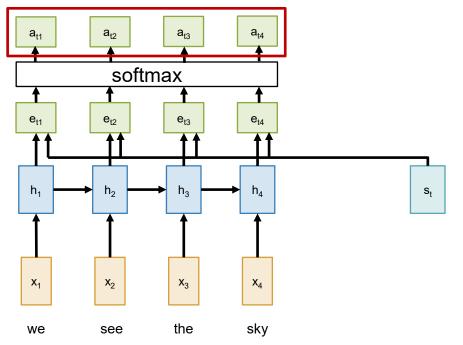
-25

<u>April 25, 2024</u>


Lecture 9 -

Bahdanau et al, "Neural machine translation by jointly learning to align and translate", ICLR 2015

Example: English to French translation



Visualize attention weights a_{t,i}



April 25, 2024

Bahdanau et al, "Neural machine translation by jointly learning to align and translate", ICLR 2015

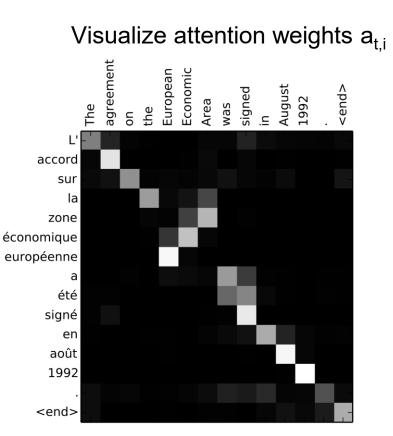
Fei-Fei Li, Ehsan Adeli, Zane Durante

Lecture 9 - 26

Example: English to French translation

Input: "The agreement on the European Economic Area was signed in August 1992."

Output: "L'accord sur la zone économique européenne a été signé en août 1992."



April 25, 2024

Lecture 9 -

-27

Bahdanau et al, "Neural machine translation by jointly learning to align and translate", ICLR 2015

Example: English to French translation

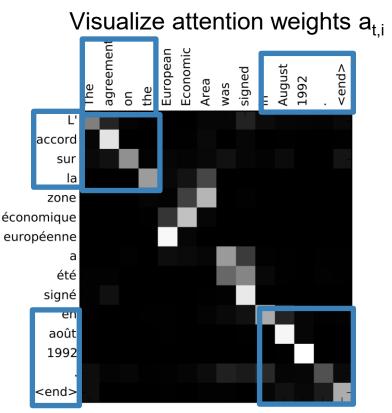
Input: "The agreement on the European Economic Area was signed in August 1992."

Output: "L'accord sur la zone économique européenne a été signé en août 1992."

Diagonal attention means words correspond in order

Diagonal attention means

words correspond in order

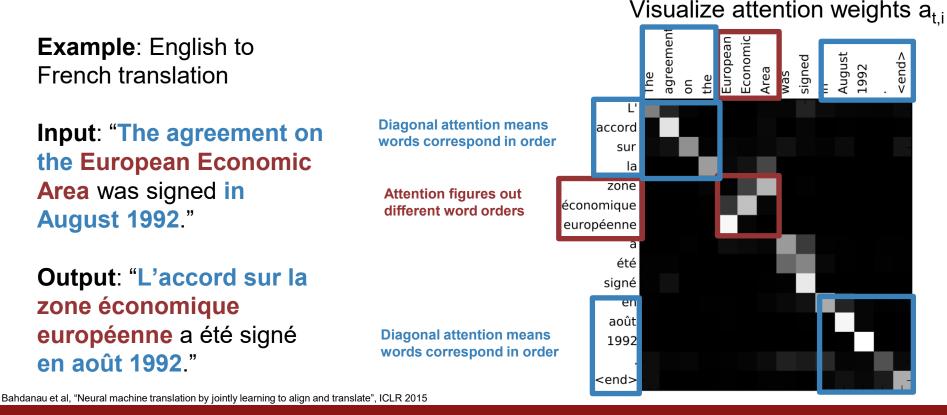


April 25, 2024

Bahdanau et al, "Neural machine translation by jointly learning to align and translate", ICLR 2015

Fei-Fei Li, Ehsan Adeli, Zane Durante

Lecture 9 - 28



29

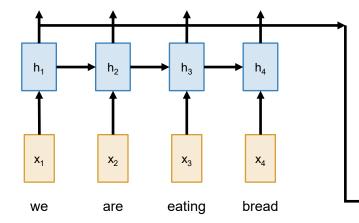
April 25, 2024

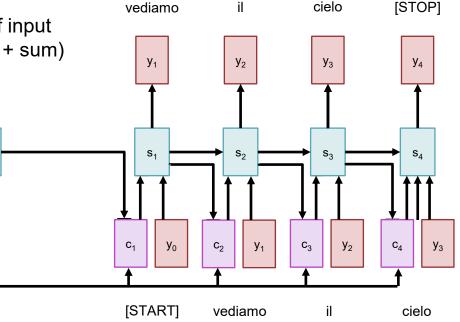
Lecture 9 -

 S_0

Context vectors don't use the fact that h_i form an ordered sequence – it just treats them as an unordered set $\{h_i\}$

General architecture + strategy given any set of input hidden vectors {h_i}! (calculate attention weights + sum)





-30

<u>April 25, 2024</u>

Lecture 9 -

Bahdanau et al, "Neural machine translation by jointly learning to align and translate", ICLR 2015

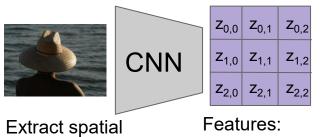
Input: Image I **Output:** Sequence $\mathbf{y} = y_1, y_2, \dots, y_T$

An example network for image captioning without attention

-31

Lecture 9 -

April 25, 2024



features from a pretrained CNN



Xu et al, "Show, Attend and Tell: Neural Image Caption Generation with Visual Attention", ICML 2015

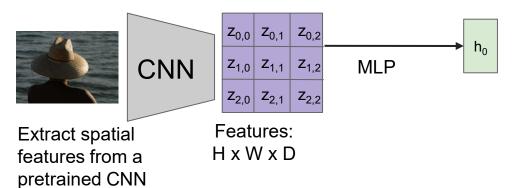
April 25, 2024

32

Lecture 9 -

Input: Image I **Output:** Sequence $\mathbf{y} = y_1, y_2,..., y_T$

Encoder: $h_0 = f_w(z)$ where z is spatial CNN features $f_w(.)$ is an MLP



Xu et al, "Show, Attend and Tell: Neural Image Caption Generation with Visual Attention", ICML 2015

Input: Image I **Output:** Sequence $\mathbf{y} = y_1, y_2, ..., y_T$

Encoder: $h_0 = f_w(z)$ person where z is spatial CNN features f_w(.) is an MLP **y**₁ Z_{0.2} Z_{0,0} Z_{0,1} h₀ h₁ CNN Z_{1,0} Z_{1,1} Z_{1,2} MLP Z_{2,0} Z_{2,1} Z_{2.2} Features: Extract spatial С y_0 HxWxD features from a pretrained CNN

Xu et al, "Show, Attend and Tell: Neural Image Caption Generation with Visual Attention", ICML 2015

Fei-Fei Li, Ehsan Adeli, Zane Durante

Decoder: $h_t = g_v(y_{t-1}, h_{t-1}, c)$ where context vector c is often $c = h_0$ and output $y_t = T(h_t)$

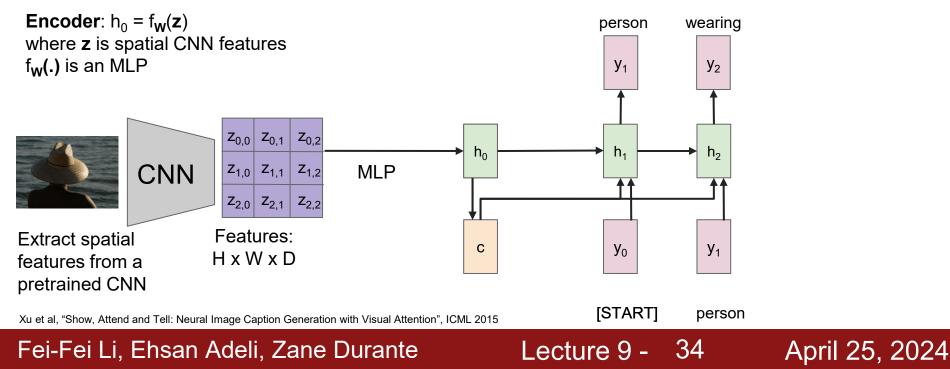
[START]

-33

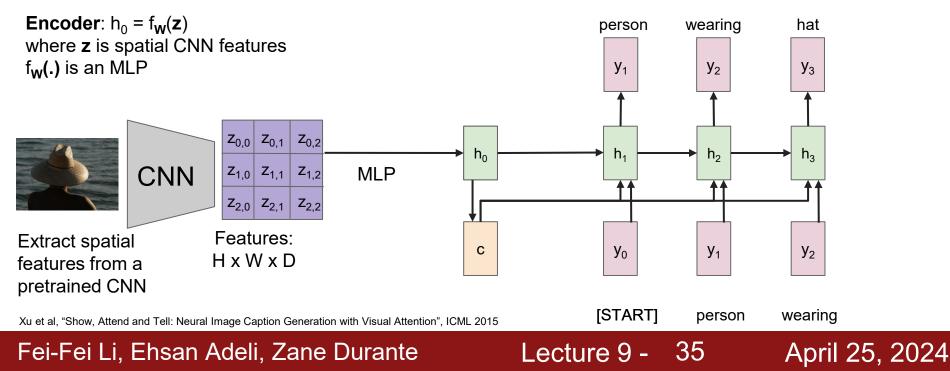
April 25, 2024

Lecture 9 -

Input: Image I **Output:** Sequence $\mathbf{y} = y_1, y_2, ..., y_T$ **Decoder**: $h_t = g_v(y_{t-1}, h_{t-1}, c)$ where context vector c is often $c = h_0$ and output $y_t = T(h_t)$



Input: Image I **Output:** Sequence $\mathbf{y} = y_1, y_2, ..., y_T$ **Decoder**: $h_t = g_v(y_{t-1}, h_{t-1}, c)$ where context vector c is often $c = h_0$ and output $y_t = T(h_t)$



Input: Image I **Output:** Sequence $\mathbf{y} = y_1, y_2, ..., y_T$ **Decoder**: $h_t = g_V(y_{t-1}, h_{t-1}, c)$ where context vector c is often $c = h_0$ and output $y_t = T(h_t)$

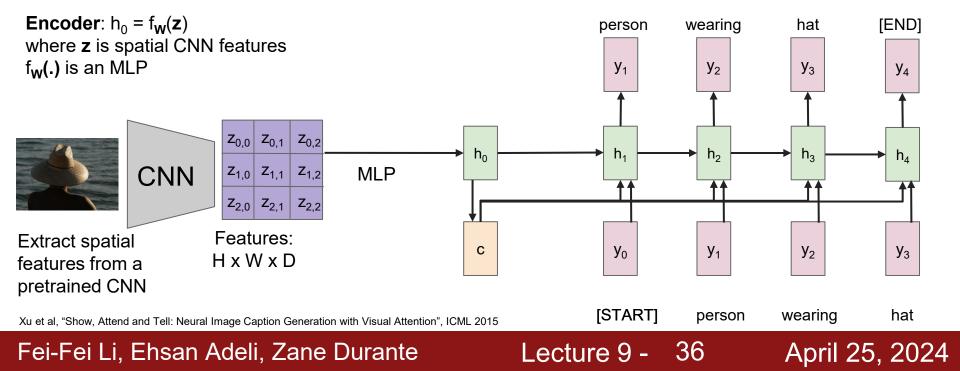


Image Captioning using spatial features

Input: Image I **Output:** Sequence $\mathbf{y} = y_1, y_2,..., y_T$ **Decoder**: $h_t = g_v(y_{t-1}, h_{t-1}, c)$ where context vector c is often $c = h_0$ and output $y_t = T(h_t)$

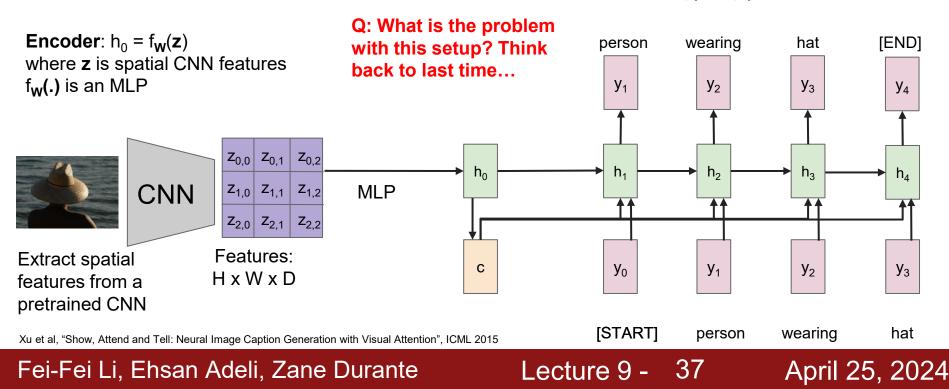
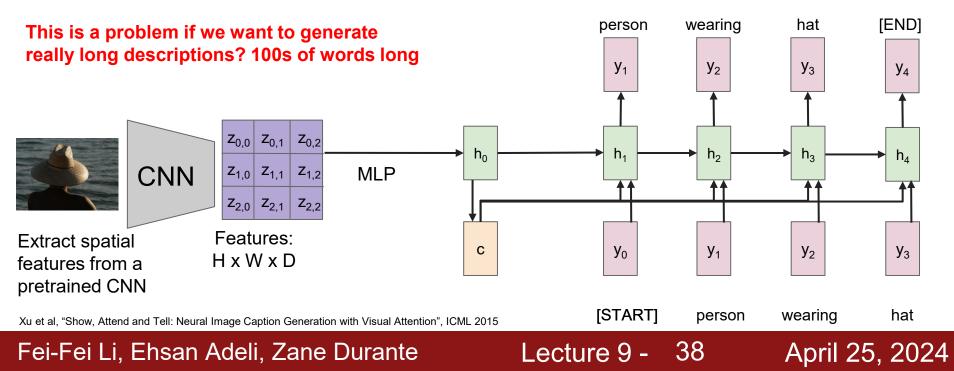


Image Captioning using spatial features

Answer: Input is "bottlenecked" through c

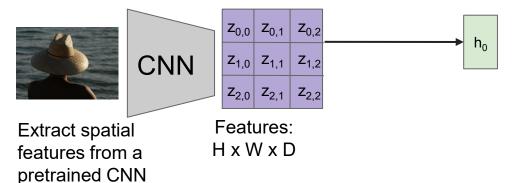
- Model needs to encode everything it wants to say within c



gif source

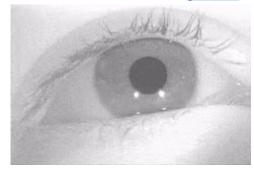
Attention idea: New context vector at every time step.

Each context vector will attend to different image regions



Xu et al, "Show, Attend and Tell: Neural Image Caption Generation with Visual Attention", ICML 2015

Fei-Fei Li, Ehsan Adeli, Zane Durante



Attention Saccades in humans

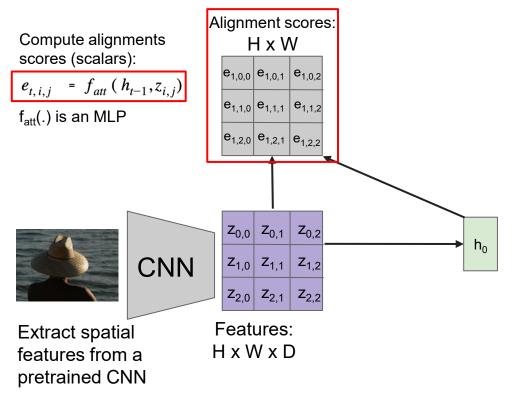
Lecture 9 -

-39

Lecture 9 -

40

April 25, 2024

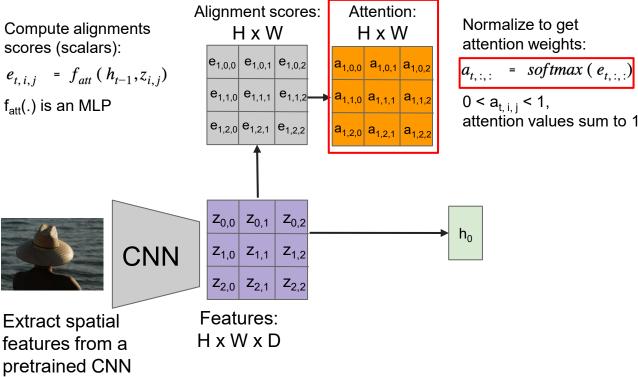


Xu et al, "Show, Attend and Tell: Neural Image Caption Generation with Visual Attention", ICML 2015

Compute alignments scores (scalars):



f_{att}(.) is an MLP



Xu et al, "Show, Attend and Tell: Neural Image Caption Generation with Visual Attention", ICML 2015

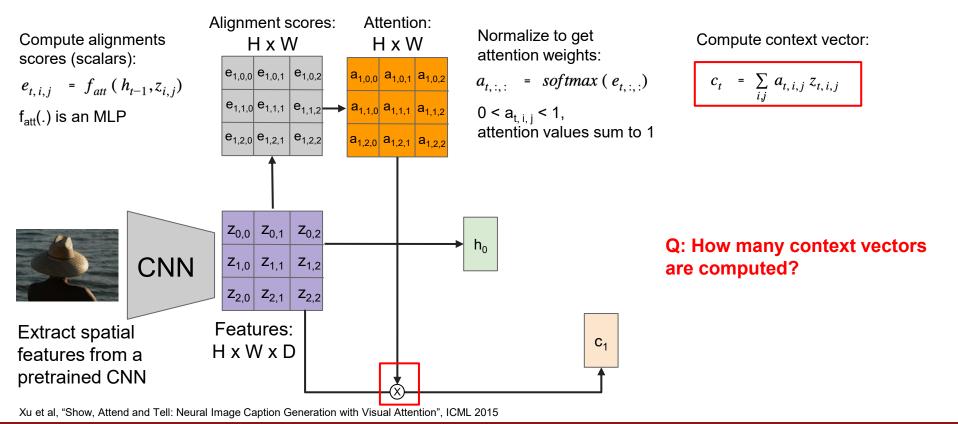
Fei-Fei Li, Ehsan Adeli, Zane Durante

Normalize to get attention weights:

Lecture 9 -

41

<u>April 25, 2024</u>

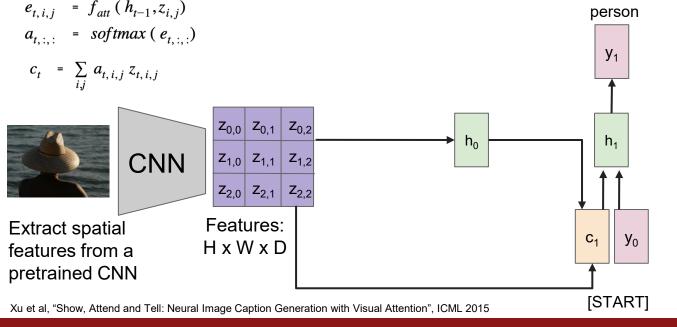


Lecture 9 -

42

Fei-Fei Li, Ehsan Adeli, Zane Durante

Each timestep of decoder uses a different context vector that looks at different parts of the input image

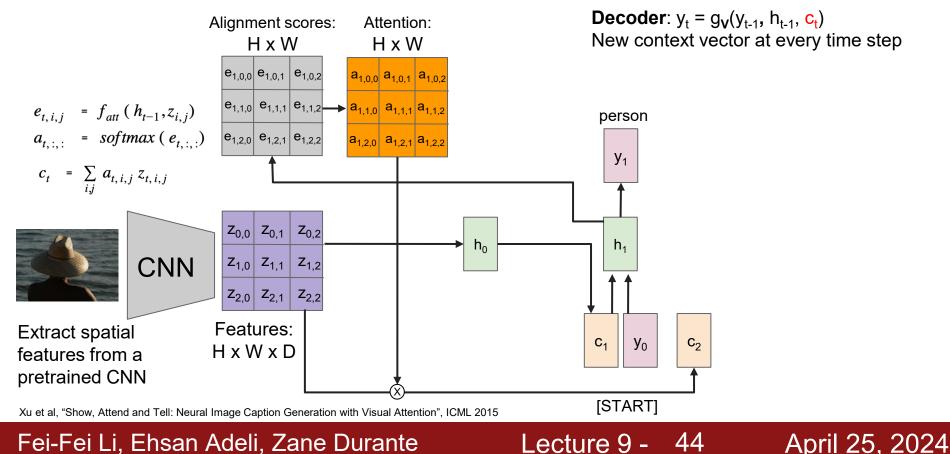


Decoder: $y_t = g_v(y_{t-1}, h_{t-1}, c_t)$ New context vector at every time step

Lecture 9 -

43

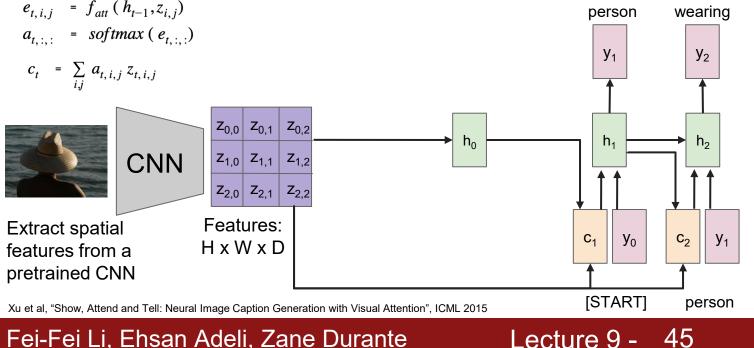
<u>April 25, 2024</u>



Each timestep of decoder uses a different context vector that looks at different parts of the input image

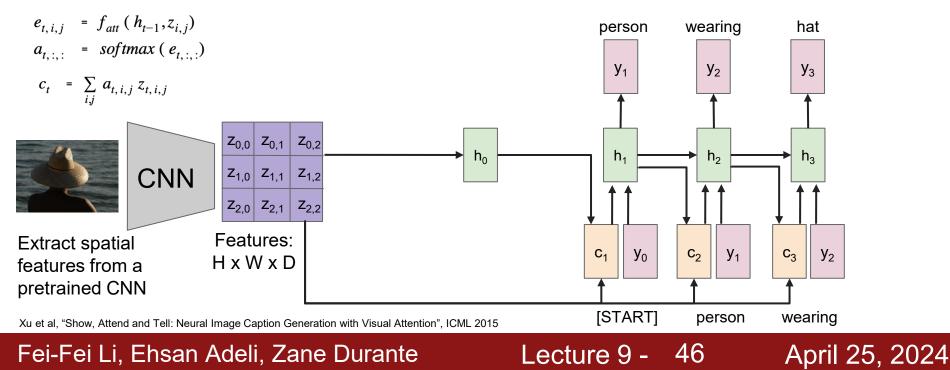
Decoder: $y_t = g_v(y_{t-1}, h_{t-1}, c_t)$ New context vector at every time step

<u>April 25, 2024</u>



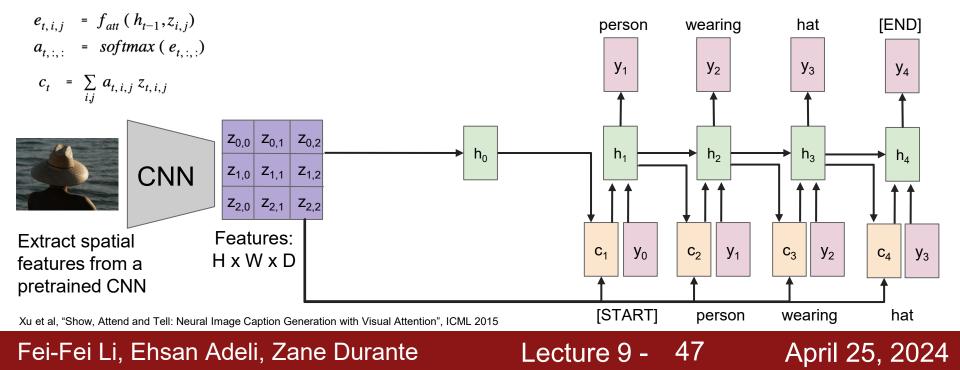
Each timestep of decoder uses a different context vector that looks at different parts of the input image

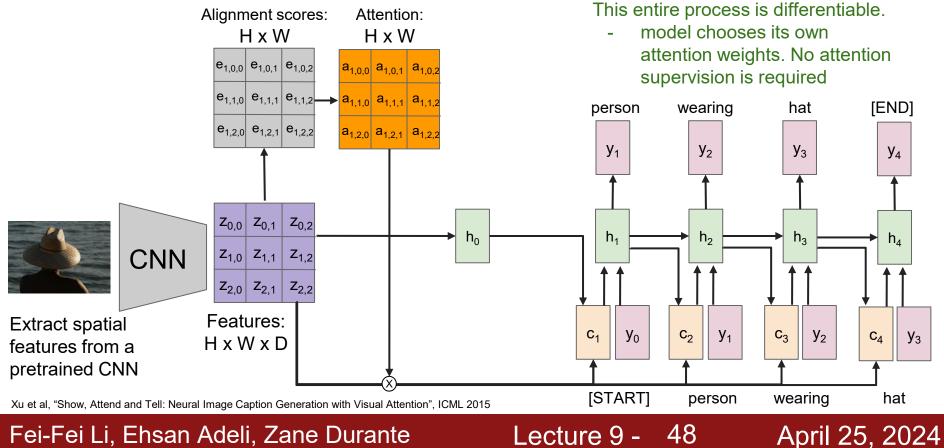
Decoder: $y_t = g_v(y_{t-1}, h_{t-1}, c_t)$ New context vector at every time step



Each timestep of decoder uses a different context vector that looks at different parts of the input image

Decoder: $y_t = g_v(y_{t-1}, h_{t-1}, c_t)$ New context vector at every time step





Lecture 9 -

48

Image Captioning with Attention



A woman is throwing a frisbee in a park.



A dog is standing on a hardwood floor.



A <u>stop</u> sign is on a road with a mountain in the background.



A little <u>girl</u> sitting on a bed with a teddy bear.



A group of <u>people</u> sitting on a boat in the water.

Lecture 9 -

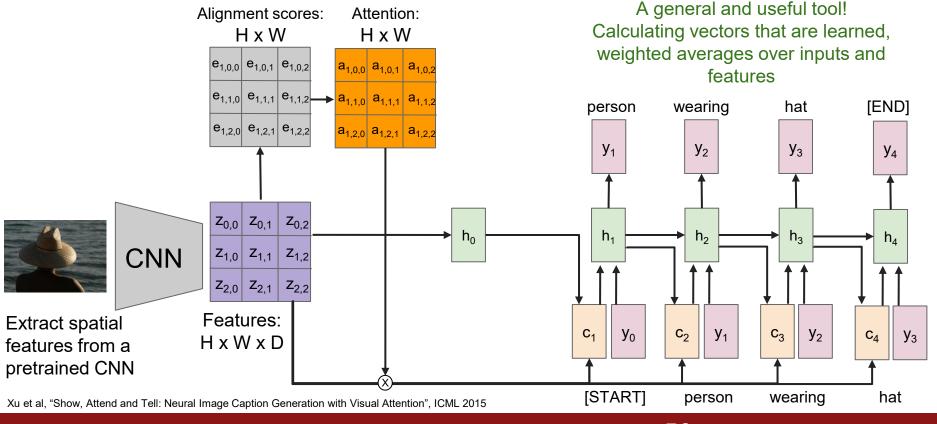


A giraffe standing in a forest with trees in the background.

49

April 25, 2024

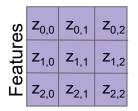
Xu et al, "Show, Attend, and Tell: Neural Image Caption Generation with Visual Attention", ICML 2015 Figure copyright Kelvin Xu, Jimmy Lei Ba, Jamie Kiros, Kyunghyun Cho, Aaron Courville, Ruslan Salakhutdinov, Richard S. Zemel, and Yoshua Benchio, 2015. Reproduced with permission.



Lecture 9 -

50

April 25, 2024



Inputs:

Features: **z** (shape: H x W x D)

Query: **h** (shape: D) \leftarrow "query" refers to a vector used to calculate a corresponding context vector.

- 51

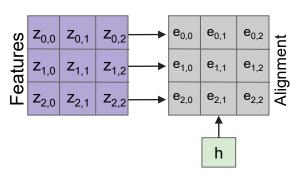
Lecture 9 -

April 25, 2024

Fei-Fei Li, Ehsan Adeli, Zane Durante

h

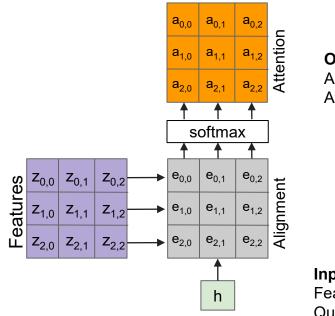
Operations: Alignment: $e_{i,i} = f_{att}(h, z_{i,i})$



Inputs: Features: z (shape: H x W x D) Query: h (shape: D)

Fei-Fei Li, Ehsan Adeli, Zane Durante

Lecture 9 - 52

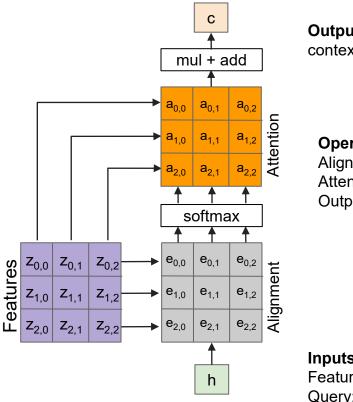


Operations: Alignment: $e_{i,j} = f_{att}(h, z_{i,j})$ Attention: **a** = softmax(**e**)

Inputs: Features: z (shape: H x W x D) Query: h (shape: D)

Fei-Fei Li, Ehsan Adeli, Zane Durante

Lecture 9 - 53



Outputs:

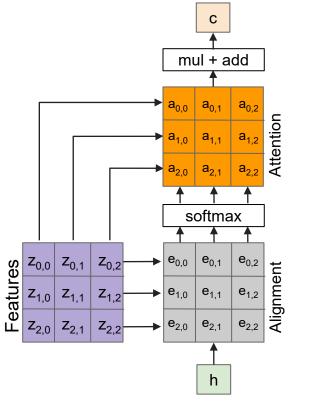
context vector: **c** (shape: D)

Operations: Alignment: $e_{i,i} = f_{att}(h, z_{i,i})$ Attention: $\mathbf{a} = \operatorname{softmax}(\mathbf{e})$ Output: $\mathbf{c} = \sum_{i,i} a_{i,i} z_{i,i}$

Inputs: Features: **z** (shape: H x W x D) Query: h (shape: D)

Fei-Fei Li, Ehsan Adeli, Zane Durante

Lecture 9 -54



Outputs: context vector: c (shape: D)

Operations: Alignment: $e_{i,j} = f_{att}(h, z_{i,j})$ Attention: $\mathbf{a} = \text{softmax}(\mathbf{e})$ Output: $\mathbf{c} = \sum_{i,j} a_{i,j} z_{i,j}$ How is this different from the attention mechanism in transformers?

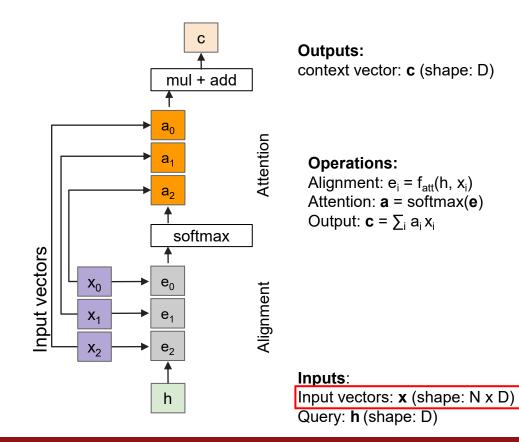
We'll go into that next, any questions?

Inputs: Features: z (shape: H x W x D) Query: h (shape: D)

Fei-Fei Li, Ehsan Adeli, Zane Durante

Lecture 9 - 55

General attention layer – used in LLMs + beyond

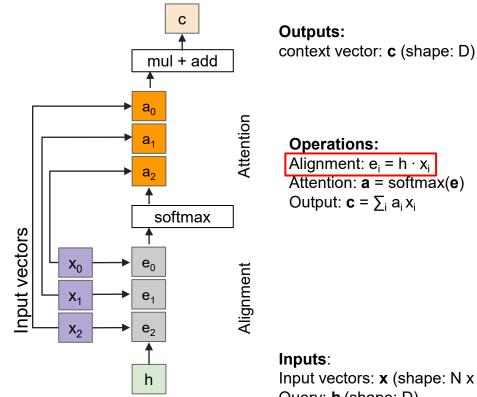


Attention operation is **permutation invariant.**

- Doesn't care about ordering of the features
- Stretch into N = H x W vectors

Fei-Fei Li, Ehsan Adeli, Zane Durante

Lecture 9 - 56

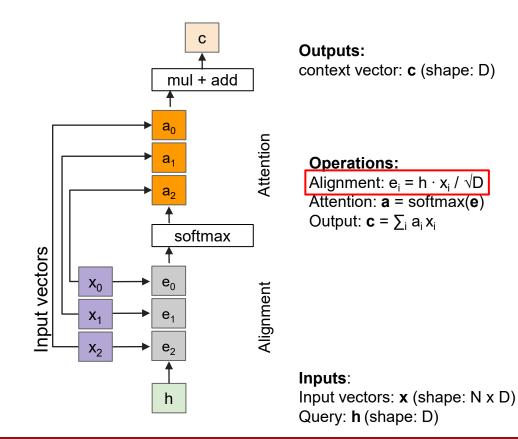


Change $f_{att}(.)$ to a dot product, this actually can work well in practice, but a simple dot product can have some issues...

Input vectors: **x** (shape: N x D) Query: **h** (shape: D)

Fei-Fei Li, Ehsan Adeli, Zane Durante

Lecture 9 -57



Change f_{att}(.) to a scaled simple dot product

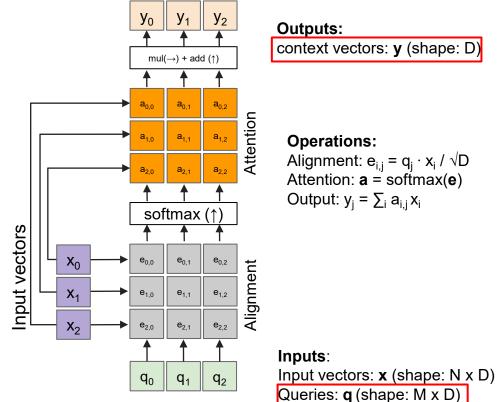
- Larger dimensions means more terms in the dot product sum.
- So, the variance of the logits is higher. Large magnitude vectors will produce much higher logits.
- So, the post-softmax distribution has lowerentropy, assuming logits are IID.
- Ultimately, these large magnitude vectors will cause softmax to peak and assign very little weight to all others
- Divide by √D to reduce effect of large magnitude vectors

58

Lecture 9 -

- Similar to Xavier and Kaiming Initialization!

<u>April 25, 2024</u>



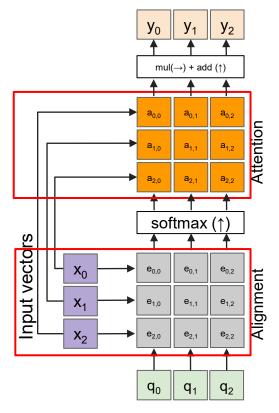
- Multiple query vectors
 - each query creates a new, corresponding output context vector

Allows us to compute multiple attention context vectors at once Will go into more details in future slides, but this allows us to compute context vectors for multiple timesteps in parallel

Multiple query vectors

Fei-Fei Li, Ehsan Adeli, Zane Durante

59 Lecture 9 -



Outputs:

context vectors: **y** (shape: D)

Operations:

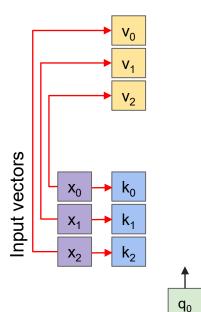
Alignment: $e_{i,j} = q_j \cdot x_i / \sqrt{D}$ Attention: **a** = softmax(**e**) Output: $y_i = \sum_i a_{i,i} x_i$ Notice that the input vectors are used for **both the alignment as well as the attention** calculations.

 We can add more expressivity to the layer by adding a different FC layer before each of the two steps.

Inputs: Input vectors: **x** (shape: N x D) Queries: **q** (shape: M x D)

Fei-Fei Li, Ehsan Adeli, Zane Durante

Lecture 9 - 60



Operations:

Key vectors: $\mathbf{k} = \mathbf{x}\mathbf{W}_{k}$ Value vectors: $\mathbf{v} = \mathbf{x}\mathbf{W}_{v}$ Notice that the input vectors are used for both the alignment as well as the attention calculations.

 We can add more expressivity to the layer by adding a different FC layer before each of the two steps.

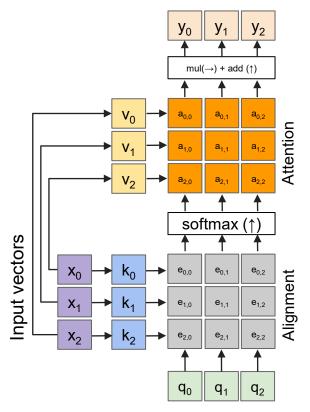
Inputs: Input vectors: \mathbf{x} (shape: N x D) Queries: \mathbf{q} (shape: M x D_k)

Fei-Fei Li, Ehsan Adeli, Zane Durante

 \mathbf{q}_1

 \mathbf{q}_2

Lecture 9 - 61



Outputs:

context vectors: \mathbf{y} (shape: D_v)

The input and output dimensions can now change depending on the key and value FC layers

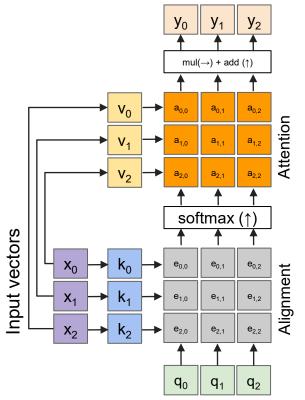
Operations: Key vectors: $\mathbf{k} = \mathbf{x}\mathbf{W}_{\mathbf{k}}$ Value vectors: $\mathbf{v} = \mathbf{x} \mathbf{W}_{\mathbf{v}}$ Alignment: $e_{i,i} = q_i \cdot k_i / \sqrt{D}$ Attention: $\mathbf{a} = \operatorname{softmax}(\mathbf{e})$ Output: $y_i = \sum_i a_{i,i} v_i$

Since the alignment scores are just scalars, the value vectors can be any dimension we want

Inputs: Input vectors: **x** (shape: N x D) Queries: **q** (shape: M x D_k)

Fei-Fei Li, Ehsan Adeli, Zane Durante

Lecture 9 -62

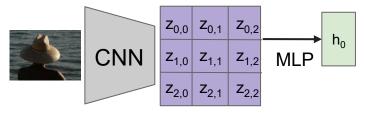


Outputs: context vectors: \mathbf{y} (shape: D_y)

Operations: Key vectors: $\mathbf{k} = \mathbf{x}\mathbf{W}_{\mathbf{k}}$ Value vectors: $\mathbf{v} = \mathbf{x}\mathbf{W}_{\mathbf{v}}$ Alignment: $\mathbf{e}_{i,j} = \mathbf{q}_j \cdot \mathbf{k}_i / \sqrt{D}$ Attention: $\mathbf{a} = \text{softmax}(\mathbf{e})$ Output: $y_j = \sum_i a_{i,j} \mathbf{v}_i$ Recall that the query vector was a function of the input vectors

This is a working example of how we could use an attention layer + CNN encoder for image captioning

Encoder: $h_0 = f_w(z)$ where z is spatial CNN features $f_w(.)$ is an MLP



We used h_0 as q_0 previously

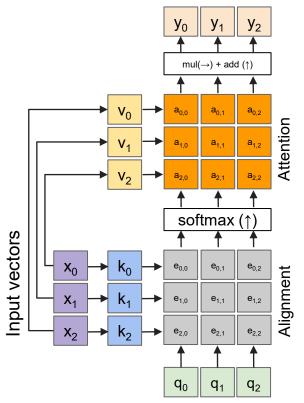
63

Lecture 9 -

April 25, 2024

Inputs: Input vectors: \mathbf{x} (shape: N x D) Queries: \mathbf{q} (shape: M x D_k)

Next: The Self-attention Layer



Outputs:

context vectors: **y** (shape: D_v)

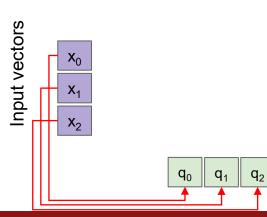
Operations: Key vectors: $\mathbf{k} = \mathbf{x}\mathbf{W}_{\mathbf{k}}$ Value vectors: $\mathbf{v} = \mathbf{x}\mathbf{W}_{\mathbf{v}}$ Alignment: $\mathbf{e}_{i,j} = \mathbf{q}_j \cdot \mathbf{k}_i / \sqrt{D}$ Attention: $\mathbf{a} = \text{softmax}(\mathbf{e})$ Output: $y_j = \sum_i a_{i,j} \mathbf{v}_i$ Idea: leverages the strengths of attention layers without the need for separate query vectors.

Inputs: Input vectors: \mathbf{x} (shape: N x D) Queries: \mathbf{q} (shape: M x D_k)

Fei-Fei Li, Ehsan Adeli, Zane Durante

Lecture 9 - 64

Self attention layer



Operations:

Inputs:

Key vectors: $\mathbf{k} = \mathbf{x}\mathbf{W}_{\mathbf{k}}$ Value vectors: $\mathbf{v} = \mathbf{x}\mathbf{W}_{\mathbf{v}}$ Query vectors: $\mathbf{q} = \mathbf{x}\mathbf{W}_{\mathbf{q}}$ Alignment: $\mathbf{e}_{i,j} = \mathbf{q}_{j} \cdot \mathbf{k}_{i} / \sqrt{D}$ Attention: $\mathbf{a} = \text{softmax}(\mathbf{e})$ Output: $y_{j} = \sum_{i} a_{i,j} \mathbf{v}_{i}$

Input vectors: **x** (shape: N x D)

Queries: **q**_(shape: M x D_k)

We can calculate the query vectors from the input vectors, therefore, defining a "self-attention" layer.

April 25, 2024

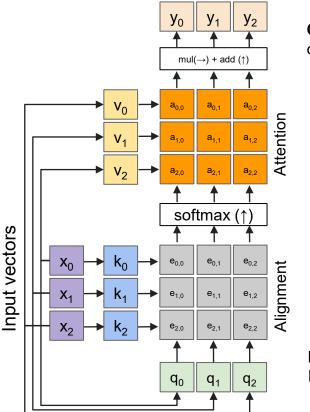
Instead, query vectors are calculated using a FC layer.

No input query vectors anymore

Fei-Fei Li, Ehsan Adeli, Zane Durante

Lecture 9 - 65

Self attention layer



Outputs:

context vectors: **y** (shape: D_v)

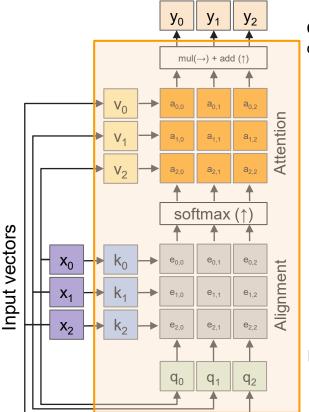
Operations: Key vectors: $\mathbf{k} = \mathbf{x}\mathbf{W}_{\mathbf{k}}$ Value vectors: $\mathbf{v} = \mathbf{x}\mathbf{W}_{\mathbf{v}}$ Query vectors: $\mathbf{q} = \mathbf{x}\mathbf{W}_{\mathbf{q}}$ Alignment: $\mathbf{e}_{i,j} = \mathbf{q}_j \cdot \mathbf{k}_i / \sqrt{D}$ Attention: $\mathbf{a} = \text{softmax}(\mathbf{e})$ Output: $y_j = \sum_i a_{i,j} \mathbf{v}_i$

Inputs: Input vectors: **x** (shape: N x D)

Fei-Fei Li, Ehsan Adeli, Zane Durante

Lecture 9 - 66

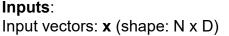
Self attention layer - attends over sets of inputs

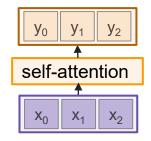


Outputs:

context vectors: **y** (shape: D_v)

Operations: Key vectors: $\mathbf{k} = \mathbf{x}\mathbf{W}_{\mathbf{k}}$ Value vectors: $\mathbf{v} = \mathbf{x}\mathbf{W}_{\mathbf{v}}$ Query vectors: $\mathbf{q} = \mathbf{x}\mathbf{W}_{\mathbf{q}}$ Alignment: $\mathbf{e}_{i,j} = \mathbf{q}_j \cdot \mathbf{k}_i / \sqrt{D}$ Attention: $\mathbf{a} = \text{softmax}(\mathbf{e})$ Output: $y_j = \sum_i a_{i,j} \mathbf{v}_i$

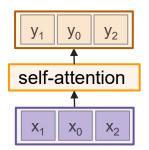


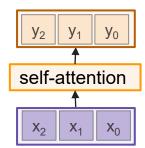


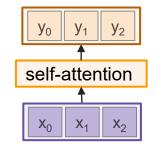
Fei-Fei Li, Ehsan Adeli, Zane Durante

Lecture 9 - 67

Self attention layer - attends over sets of inputs







68

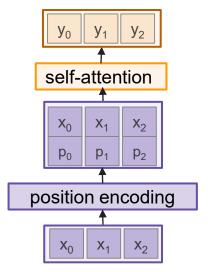
April 25, 2024

Permutation equivariant

Self-attention layer doesn't care about the orders of the inputs!

Problem: How can we encode ordered sequences like language or spatially ordered image features?

Lecture 9 -



Concatenate or **add** special positional encoding p_i to each input vector x_i

We use a function *pos*: $N \rightarrow R^d$ to process the position j of the vector into a d-dimensional vector

Possible desirable properties of *pos*(.) :

- 1. It should output a **unique** encoding for each timestep (word's position in a sentence)
- 2. Distance between any two time-steps should be consistent across sentences with different lengths.
- 3. Our model should generalize to **longer** sentences without any efforts. Its values should be bounded.

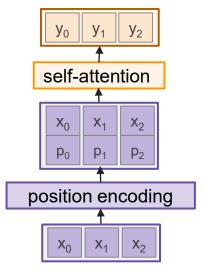
April 25, 2024

4. It must be **deterministic**.

So, $p_j = pos(j)$

Fei-Fei Li, Ehsan Adeli, Zane Durante

Lecture 9 - 69



Concatenate special positional encoding p_i to each input vector x_i

We use a function *pos*: $N \rightarrow R^d$ to process the position j of the vector into a d-dimensional vector

Options for pos(.)

- 1. Learn a lookup table:
 - Learn parameters to use for pos(t) for t ϵ [0, T)
 - Lookup table contains T x d parameters.

Possible desirable properties of *pos(.)*:

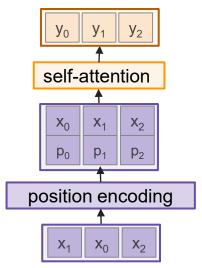
- 1. It should output a **unique** encoding for each timestep (word's position in a sentence)
- 2. Distance between any two time-steps should be consistent across sentences with different lengths.
- 3. Our model should generalize to **longer** sentences without any efforts. Its values should be bounded.
- 4. It must be **deterministic**.

Lecture 9

So, $p_j = pos(j)$

Fei-Fei Li, Ehsan Adeli, Zane Durante

Vaswani et al, "Attention is all you need", NeurIPS 2017



Concatenate special positional encoding p_i to each input vector x_i

We use a function *pos*: $N \rightarrow R^d$ to process the position j of the vector into a d-dimensional vector

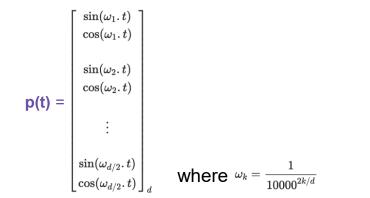
So, $p_j = pos(j)$

Fei-Fei Li, Ehsan Adeli, Zane Durante

Options for pos(.)

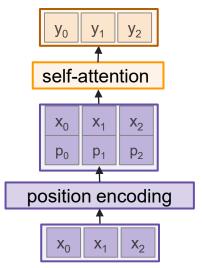
- 1. Learn a lookup table:
 - Learn parameters to use for pos(t) for t ϵ [0, T)
 - Lookup table contains T x d parameters.
- 2. Design a fixed function with the desired properties

Lecture 9



Vaswani et al, "Attention is all you need", NeurIPS 2017

<u>April 25, 2024</u>



Concatenate special positional encoding p_i to each input vector x_i


We use a function *pos*: $N \rightarrow R^d$ to process the position j of the vector into a d-dimensional vector

So, $p_j = pos(j)$

Fei-Fei Li, Ehsan Adeli, Zane Durante

Options for pos(.)

- 1. Learn a lookup table:
 - Learn parameters to use for pos(t) for t ϵ [0, T)
 - Lookup table contains T x d parameters.
- 2. Design a fixed function with the desired properties



72

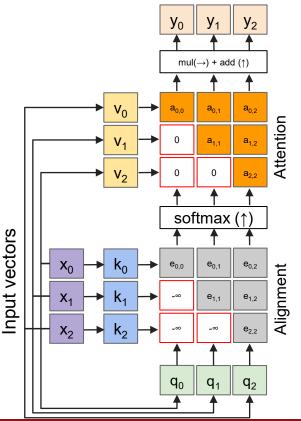
Lecture 9

image source

April 25, 2024

Vaswani et al, "Attention is all you need", NeurIPS 2017

Masked self-attention layer



Outputs:

context vectors: **y** (shape: D_v)

Operations:

Key vectors: $\mathbf{k} = \mathbf{x}\mathbf{W}_{\mathbf{k}}$ Value vectors: $\mathbf{v} = \mathbf{x}\mathbf{W}_{\mathbf{v}}$ Query vectors: $\mathbf{q} = \mathbf{x}\mathbf{W}_{\mathbf{q}}$ Alignment: $\mathbf{e}_{i,j} = \mathbf{q}_j \cdot \mathbf{k}_i / \sqrt{D}$ Attention: $\mathbf{a} = \text{softmax}(\mathbf{e})$ Output: $y_j = \sum_i a_{i,j} \mathbf{v}_i$

- Allows us to parallelize attention across time
- Don't need to calculate the context vectors from the previous timestep first!
- Prevent vectors from looking at future vectors.
- Manually set alignment scores to –infinity (-nan)

April 25, 2024

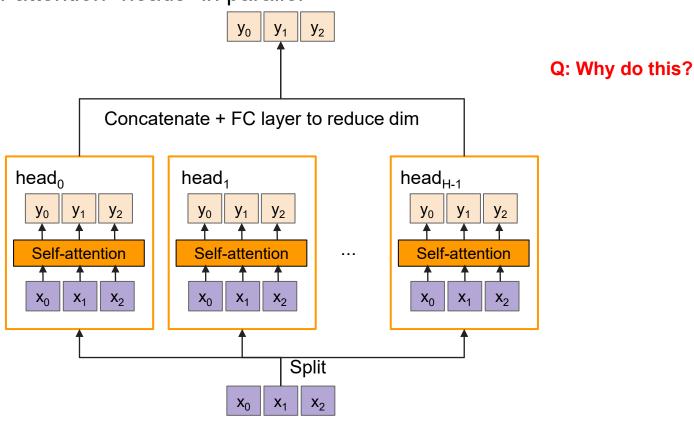
Inputs: Input vectors: **x** (shape: N x D)

Fei-Fei Li, Ehsan Adeli, Zane Durante

Lecture 9 - 73

Multi-head self-attention layer

- Multiple self-attention "heads" in parallel

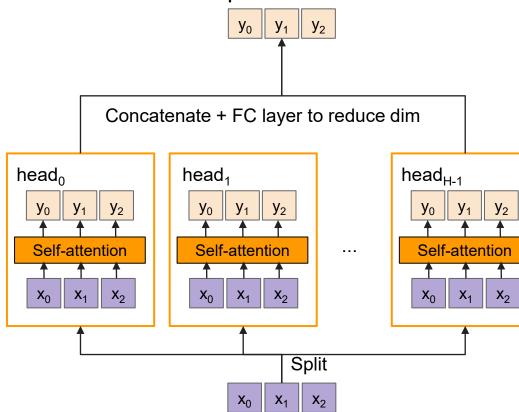


Fei-Fei Li, Ehsan Adeli, Zane Durante

Lecture 9 - 74

Multi-head self-attention layer

- Multiple self-attention "heads" in parallel



A: We may want to have multiple sets of queries/keys/values calculated in the layer. This is a similar idea to having multiple conv filters learned in a layer

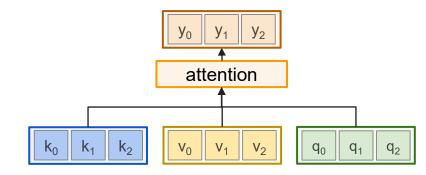
April 25, 2024

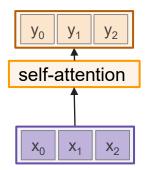
Fei-Fei Li, Ehsan Adeli, Zane Durante

Lecture 9 - 75

General attention versus self-attention

Transformer models rely on many, stacked self-attention layers





April 25, 2024

Fei-Fei Li, Ehsan Adeli, Zane Durante

Lecture 9 - 76

Comparing RNNs to Transformer

RNNs

- (+) LSTMs work reasonably well for long sequences.
- (-) Expects an ordered sequences of inputs

(-) Sequential computation: subsequent hidden states can only be computed after the previous ones are done.

Transformer:

(+) Good at long sequences. Each attention calculation looks at all inputs.
(+) Can operate over unordered sets or ordered sequences with positional encodings.
(+) Parallel computation: All alignment and attention scores for all inputs can be done in parallel.
(-) Requires a lot of memory: N x M alignment and attention scalers need to be calculated and stored for a single self-attention head. (but GPUs are getting bigger and better)

Lecture 9 -

<u>April 25, 2024</u>

Attention Is All You Need

Ashish Vaswani* Google Brain avaswani@google.com Noam Shazeer* Google Brain noam@google.com Niki Parmar* Google Research nikip@google.com

Jakob Uszkoreit* Google Research usz@google.com

Llion Jones* Google Research llion@google.com

Aidan N. Gomez^{*}[†] University of Toronto aidan@cs.toronto.edu

Illia Polosukhin* [‡] illia.polosukhin@gmail.com

Łukasz Kaiser* Google Brain lukaszkaiser@google.com "ImageNet Moment for Natural Language Processing"

Pretraining:

Download a lot of text from the internet

Train a giant Transformer model for language modeling

Finetuning: Fine-tune the Transformer on your own NLP task

78

Lecture 9 -

<u>April 25, 2024</u>

On the Opportunities and Risks of Foundation Models

Rishi Bommasani* Drew A. Hudson Ehsan Adeli Russ Altman Simran Arora Sydney von Arx Michael S. Bernstein Jeannette Bohg Antoine Bosselut Emma Brunskill Erik Brynjolfsson Shyamal Buch Dallas Card Rodrigo Castellon Niladri Chatterji Annie Chen Kathleen Creel Jared Quincy Davis Dorottya Demszky Chris Donahue Moussa Doumbouya Esin Durmus Stefano Ermon John Etchemendy Kawin Ethayarajh Li Fei-Fei Chelsea Finn Trevor Gale Lauren Gillespie Karan Goel Noah Goodman Shelby Grossman Neel Guha Tatsunori Hashimoto Peter Henderson John Hewitt Daniel E. Ho Jenny Hong Kyle Hsu Jing Huang Thomas Icard Saahil Jain Dan Jurafsky Pratyusha Kalluri Siddharth Karamcheti Geoff Keeling Fereshte Khani Omar Khattab Pang Wei Koh Mark Krass Ranjay Krishna Rohith Kuditipudi Ananya Kumar Faisal Ladhak Mina Lee Tony Lee Jure Leskovec Isabelle Levent Xiang Lisa Li Xuechen Li Tengyu Ma Ali Malik Christopher D. Manning Suvir Mirchandani Eric Mitchell Zanele Munyikwa Suraj Nair Avanika Narayan Deepak Narayanan Ben Newman Allen Nie Juan Carlos Niebles Hamed Nilforoshan Julian Nyarko Giray Ogut Laurel Orr Isabel Papadimitriou Joon Sung Park Chris Piech Eva Portelance Christopher Potts Aditi Raghunathan Rob Reich Hongyu Ren Frieda Rong Yusuf Roohani Camilo Ruiz Jack Ryan Christopher Ré Dorsa Sadigh Shiori Sagawa Keshav Santhanam Andy Shih Krishnan Srinivasan Alex Tamkin Rohan Taori Armin W. Thomas Florian Tramèr Rose E. Wang William Wang Bohan Wu Jiajun Wu Yuhuai Wu Sang Michael Xie Michihiro Yasunaga Jiaxuan You Matei Zaharia Michael Zhang Tianyi Zhang Xikun Zhang Yuhui Zhang Lucia Zheng Kaitlyn Zhou Percy Liang^{*1}

> Center for Research on Foundation Models (CRFM) Stanford Institute for Human-Centered Artificial Intelligence (HAI) Stanford University

Fei-Fei Li, Ehsan Adeli, Zane Durante

Lecture 9 - 79

<u>April 25, 2024</u>

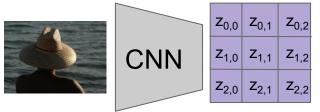
Image Captioning using Transformers

April 25, 2024

Lecture 9 -

80

Input: Image I **Output:** Sequence $\mathbf{y} = y_1, y_2, ..., y_T$



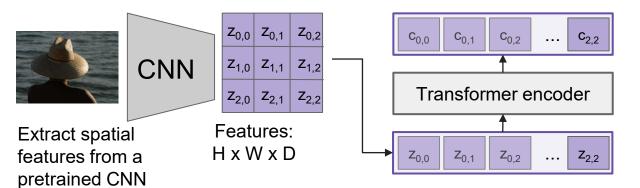
Extract spatial features from a pretrained CNN

Features: H x W x D

Image Captioning using Transformers

Input: Image I **Output:** Sequence $\mathbf{y} = y_1, y_2,..., y_T$

Encoder: $\mathbf{c} = T_{\mathbf{W}}(\mathbf{z})$ where \mathbf{z} is spatial CNN features $T_{\mathbf{W}}(.)$ is the transformer encoder



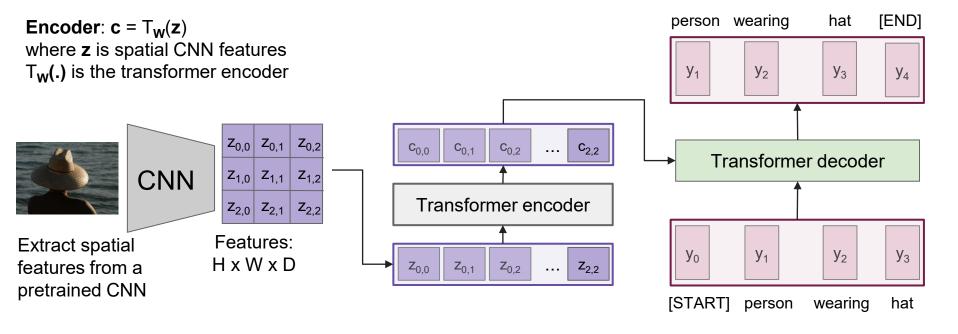
Fei-Fei Li, Ehsan Adeli, Zane Durante

Lecture 9 - 81

Image Captioning using Transformers

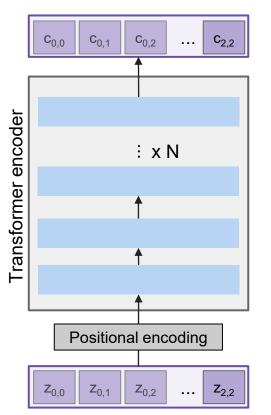
Input: Image I **Output:** Sequence $\mathbf{y} = y_1, y_2, ..., y_T$ **Decoder**: $y_t = T_D(y_{0:t-1}, c)$ where $T_D(.)$ is the transformer decoder

April 25, 2024



Fei-Fei Li, Ehsan Adeli, Zane Durante

Lecture 9 - 82



Made up of N encoder blocks.

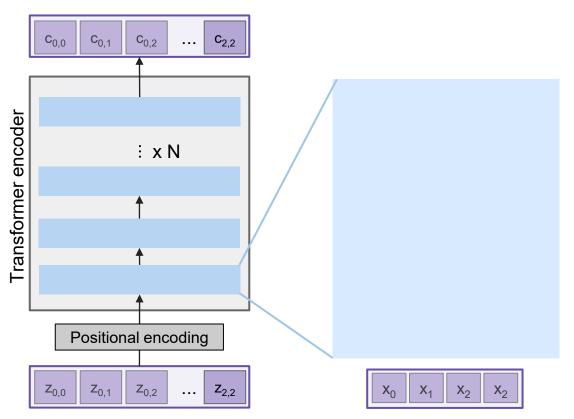
In vaswani et al. N = 6, D_q = 512

83

Lecture 9 -

Vaswani et al, "Attention is all you need", NeurIPS 2017

April 25, 2024



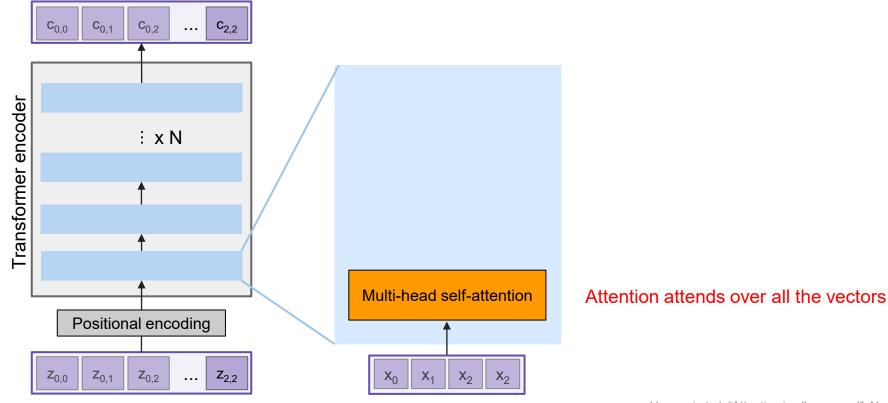
Let's dive into one encoder block

Lecture 9 -

84

Vaswani et al, "Attention is all you need", NeurIPS 2017

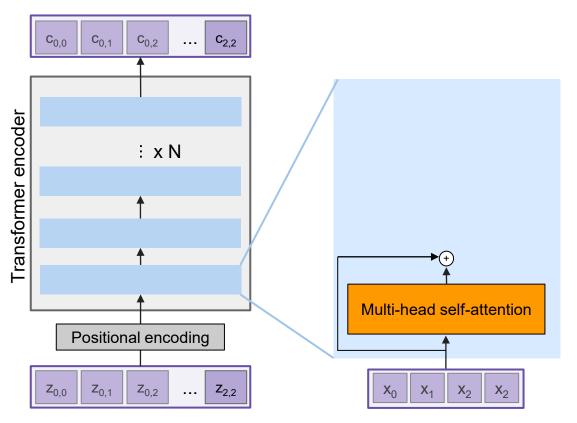
April 25, 2024



Fei-Fei Li, Ehsan Adeli, Zane Durante

Lecture 9 - 85

Vaswani et al, "Attention is all you need", NeurIPS 2017



Residual connection

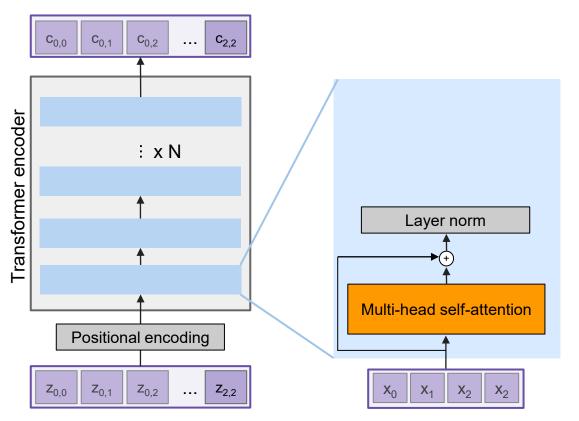
86

Lecture 9 -

Attention attends over all the vectors

Vaswani et al, "Attention is all you need", NeurIPS 2017

April 25, 2024



LayerNorm over each vector individually

Residual connection

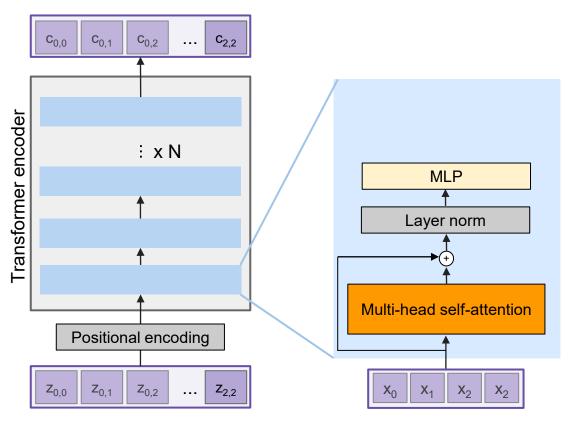
87

Lecture 9 -

Attention attends over all the vectors

Vaswani et al, "Attention is all you need", NeurIPS 2017

April 25, 2024



MLP over each vector individually

LayerNorm over each vector individually

Residual connection

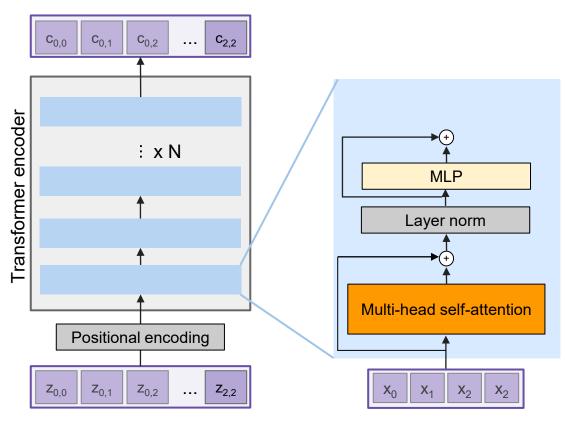
88

Lecture 9 -

Attention attends over all the vectors

Vaswani et al, "Attention is all you need", NeurIPS 2017

April 25, 2024



Residual connection

MLP over each vector individually

LayerNorm over each vector individually

Residual connection

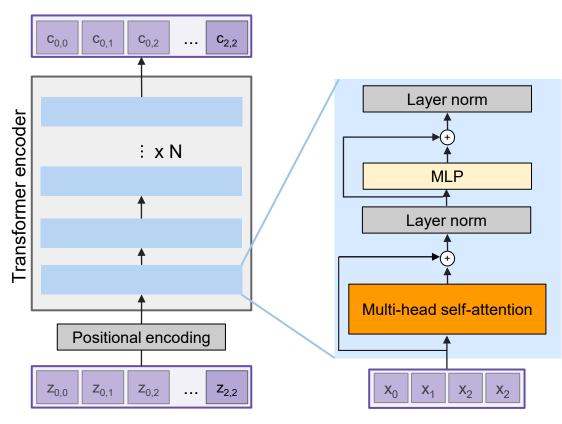
89

Lecture 9 -

Attention attends over all the vectors

Vaswani et al, "Attention is all you need", NeurIPS 2017

April 25, 2024



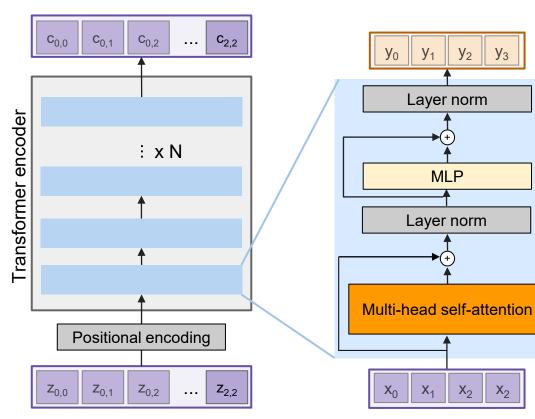
LayerNorm over each vector individually Residual connection MLP over each vector individually LayerNorm over each vector individually Residual connection Attention attends over all the vectors

Vaswani et al, "Attention is all you need", NeurIPS 2017

<u>April 25, 2024</u>

Lecture 9 -

90



Transformer Encoder Block:

Inputs: Set of vectors x Outputs: Set of vectors y

Self-attention is the only interaction between vectors.

Layer norm and MLP operate independently per vector.

91

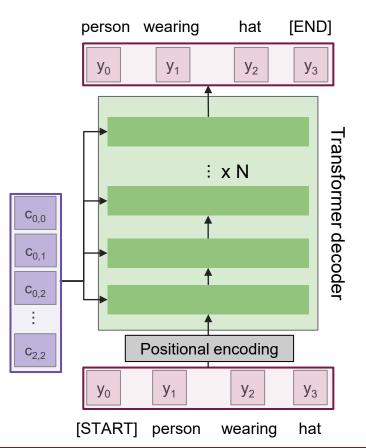
Lecture 9 -

Highly scalable, highly parallelizable, but high memory usage.

Vaswani et al, "Attention is all you need", NeurIPS 2017

April 25, 2024

The Transformer decoder



Made up of N decoder blocks.

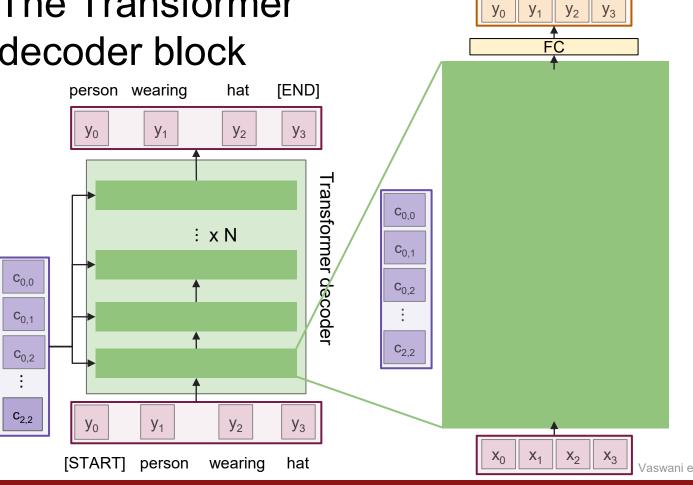
In vaswani et al. N = 6, D_a = 512

Lecture 9 -

92

Vaswani et al, "Attention is all you need", NeurIPS 2017

April 25, 2024



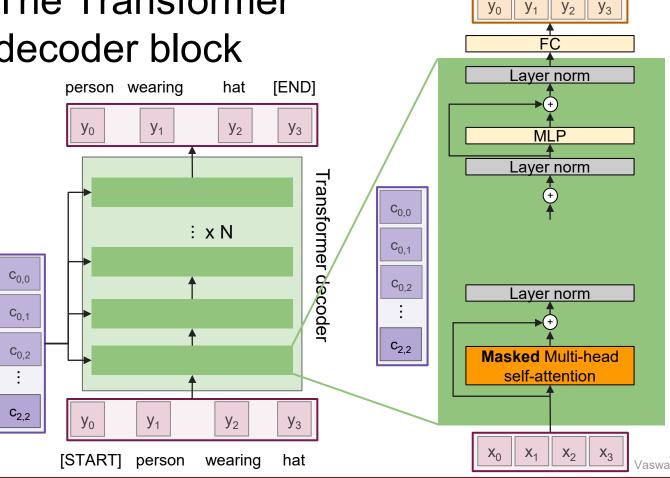
Let's dive into the transformer decoder block

Vaswani et al, "Attention is all you need", NeurIPS 2017

April 25, 2024

Lecture 9 -

93



y₁

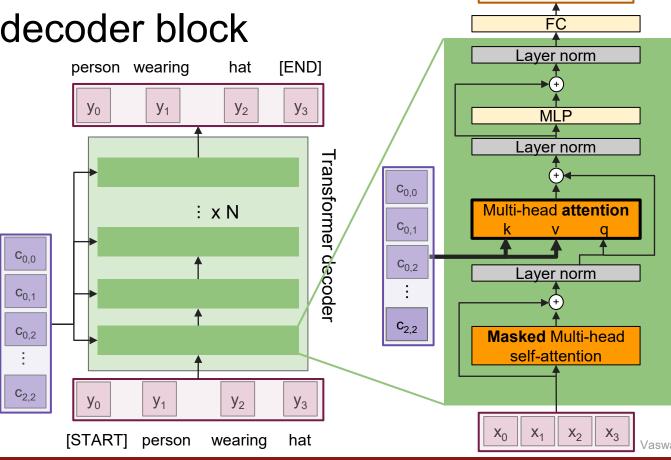
Lecture 9 - 94

Most of the network is the same the transformer encoder.

Ensures we only look at the previous tokens (teacher forcing during training)

Vaswani et al, "Attention is all you need", NeurIPS 2017

April 25, 2024



y₁

 y_0

У₂

Lecture 9 -

95

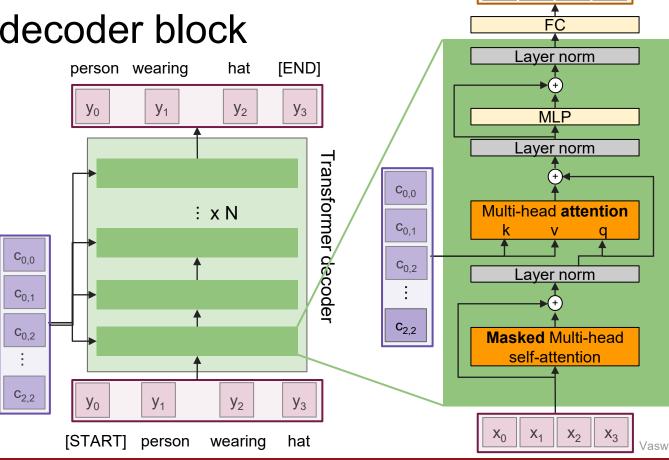
y₃

Multi-head attention block attends over the transformer encoder outputs.

For image captioning, this is how we inject image features into the decoder.

Vaswani et al, "Attention is all you need", NeurIPS 2017

<u>April 25, 2024</u>



Transformer Decoder Block:

y₂

Lecture 9 -

96

 y_3

y₁

y₀

Inputs: Set of vectors **x** and Set of context vectors **c**. Outputs: Set of vectors y.

Masked Self-attention only interacts with past inputs.

Multi-head attention block is NOT self-attention. It attends over encoder outputs.

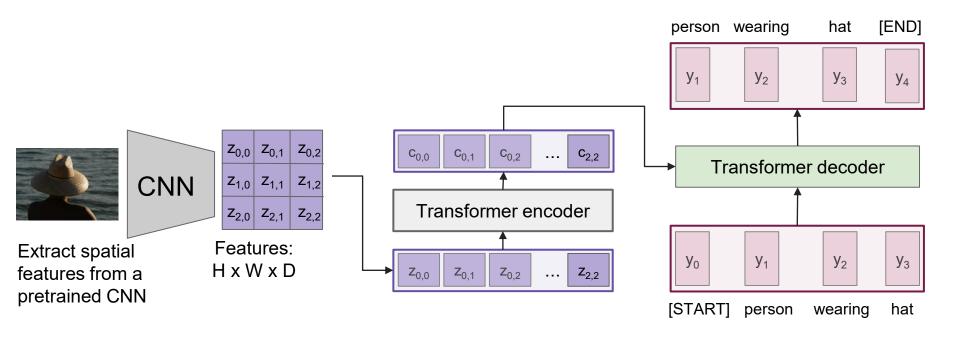
Highly scalable, highly parallelizable, but high memory usage.

April 25, 2024

Vaswani et al, "Attention is all you need", NeurIPS 2017

Image Captioning using transformers

No recurrence at all

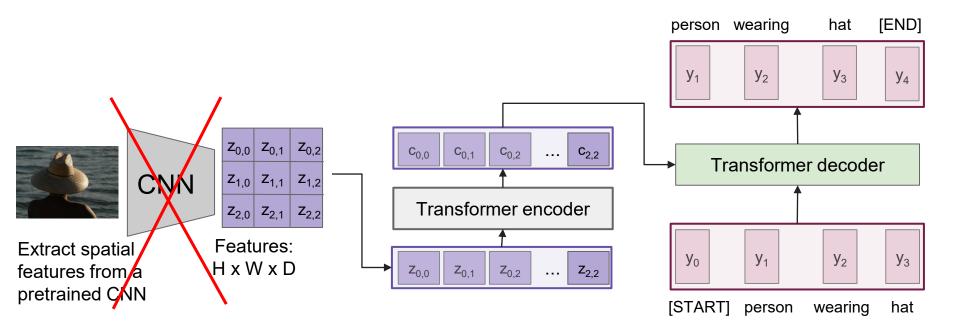


Fei-Fei Li, Ehsan Adeli, Zane Durante

Lecture 9 - 97

Image Captioning using transformers

- Perhaps we don't need convolutions at all?

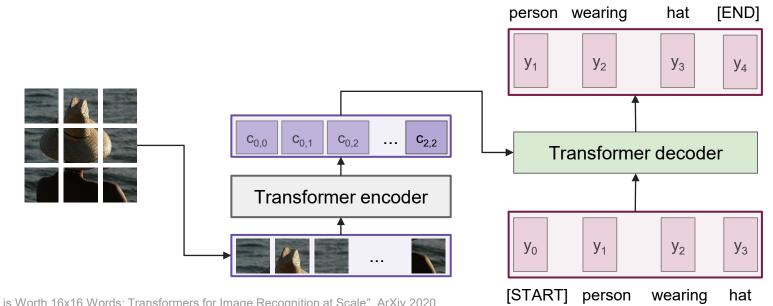


Fei-Fei Li, Ehsan Adeli, Zane Durante

Lecture 9 - 98

Image Captioning using ONLY transformers

Transformers from pixels to language



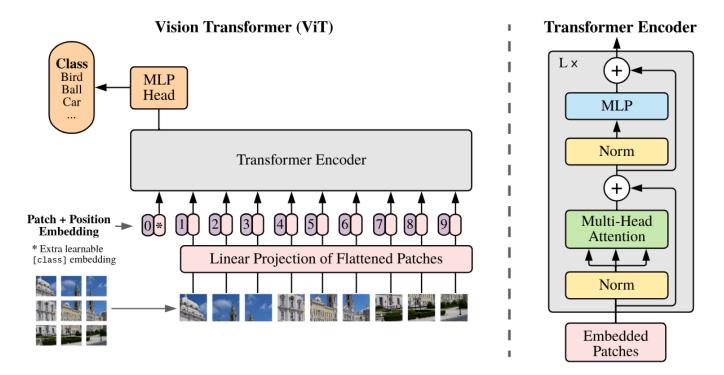
Lecture 9 -

99

April 25, 2024

Dosovitskiy et al, "An Image is Worth 16x16 Words: Transformers for Image Recognition at Scale", ArXiv 2020 Colab link to an implementation of vision transformers

ViTs – Vision Transformers



Lecture 9 - 100

April 25, 2024

Figure from:

Dosovitskiy et al, "An Image is Worth 16x16 Words: Transformers for Image Recognition at Scale", ArXiv 2020

Vision Transformers vs. ResNets

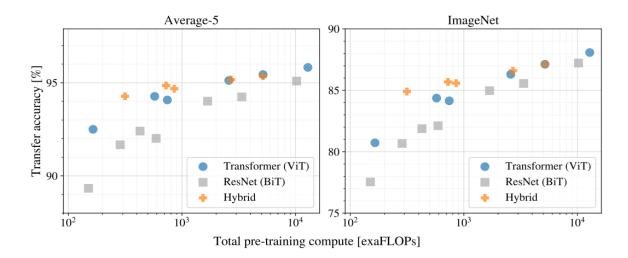


Figure 5: Performance versus cost for different architectures: Vision Transformers, ResNets, and hybrids. Vision Transformers generally outperform ResNets with the same computational budget. Hybrids improve upon pure Transformers for smaller model sizes, but the gap vanishes for larger models.

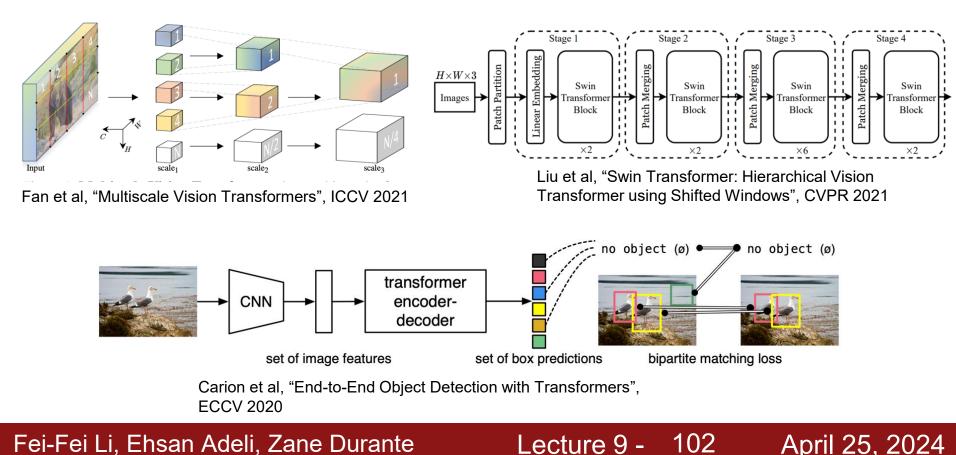
Lecture 9 -

101

April 25, 2024

Dosovitskiy et al, "An Image is Worth 16x16 Words: Transformers for Image Recognition at Scale", ArXiv 2020 Colab link to an implementation of vision transformers

Vision Transformers

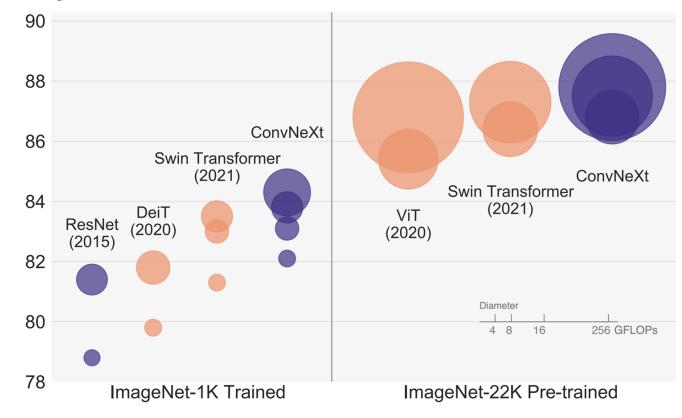


April 25, 2024

ConvNets strike back!

April 25, 2024

ImageNet-1K Acc.

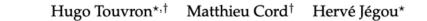


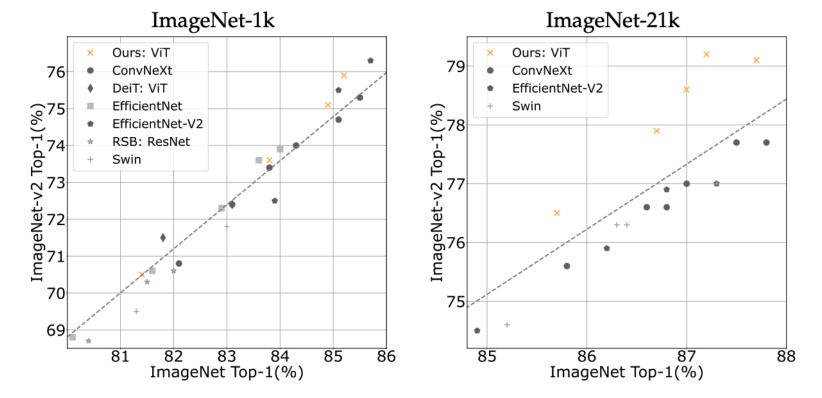
A ConvNet for the 2020s. Liu et al. CVPR 2022

Fei-Fei Li, Ehsan Adeli, Zane Durante

Lecture 9 - 103

DeiT III: Revenge of the ViT





Fei-Fei Li, Ehsan Adeli, Zane Durante

Lecture 9 - 104

Summary

- Adding **attention** to RNNs allows them to "attend" to different parts of the input at every time step
- The **general attention layer** is a new type of layer that can be used to design new neural network architectures
- **Transformers** are a type of layer that uses **self-attention** and layer norm.
 - It is highly scalable and highly parallelizable
 - Faster training, larger models, better performance across vision and language tasks
 - They are quickly replacing RNNs, LSTMs, and may(?) even replace convolutions.

Lecture 9 -

105

April 25, 2024

Next time: Object Detection + Segmentation

Fei-Fei Li, Ehsan Adeli, Zane Durante


Lecture 9 - 106

Appendix Slides from Previous Years

Fei-Fei Li, Ehsan Adeli, Zane Durante

<u>Lecture 9 - 107</u> April 25, 2024

Image Captioning with Attention




Lecture 9 -

108

April 25, 2024

Xu et al, "Show, Attend, and Tell: Neural Image Caption Generation with Visual Attention", ICML 2015 Figure copyright Kelvin Xu, Jimmy Lei Ba, Jamie Kiros, Kyunghyun Cho, Aaron Courville, Ruslan Salakhutdinov, Richard S. Zemel, and Yoshua Benchio, 2015. Reproduced with permission.

Input Image



Cat image is free to use under the Pixabay License

Zhang et al, "Self-Attention Generative Adversarial Networks", ICML 2018

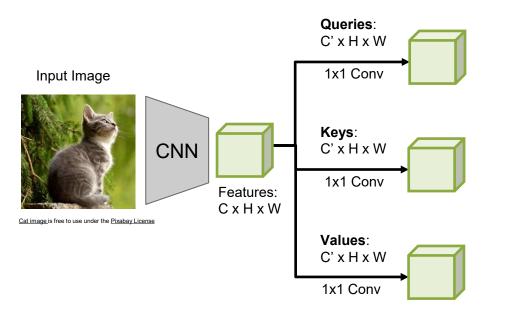


Slide credit: Justin Johnson

April 25, 2024

Lecture 9 -

109



Zhang et al, "Self-Attention Generative Adversarial Networks", ICML 2018

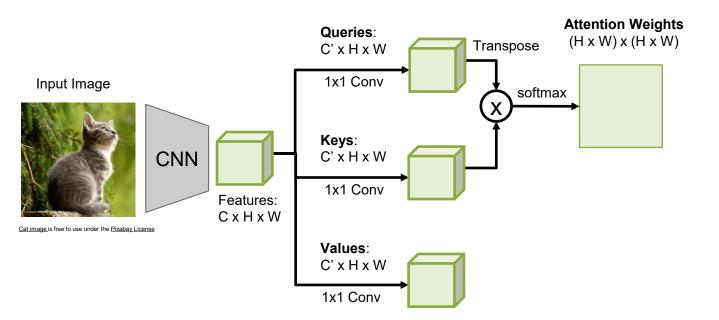
Fei-Fei Li, Ehsan Adeli, Zane Durante

Slide credit: Justin Johnson

April 25, 2024

Lecture 9 -

110



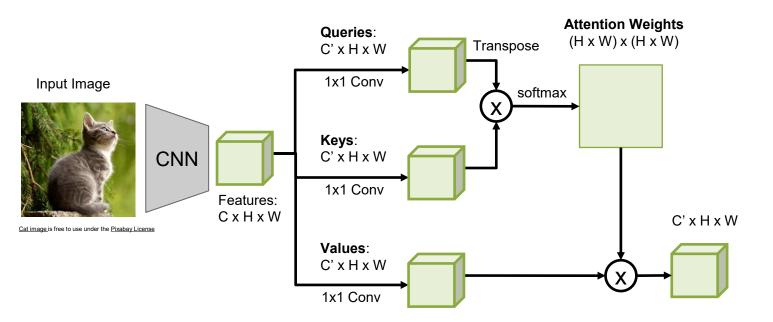
Lecture 9 -

111

Zhang et al, "Self-Attention Generative Adversarial Networks", ICML 2018

Fei-Fei Li, Ehsan Adeli, Zane Durante

Slide credit: Justin Johnson



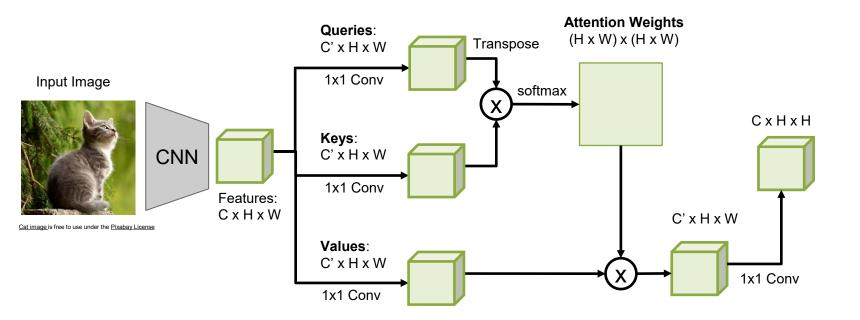
Lecture 9 -

112

Zhang et al, "Self-Attention Generative Adversarial Networks", ICML 2018

Fei-Fei Li, Ehsan Adeli, Zane Durante

Slide credit: Justin Johnson



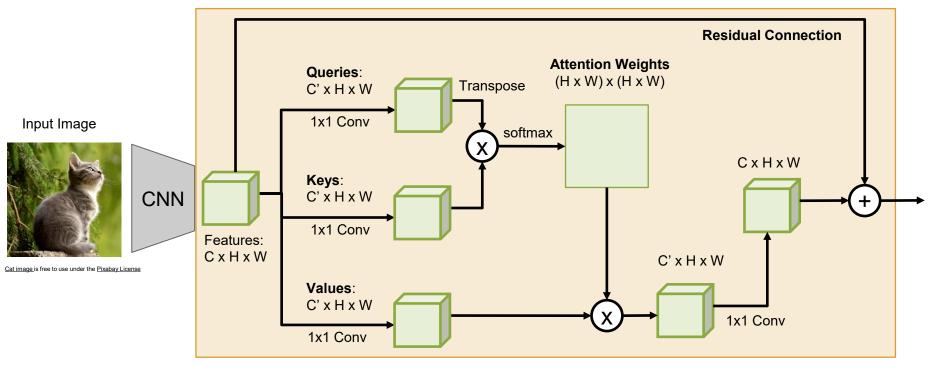
Lecture 9 -

113

Zhang et al, "Self-Attention Generative Adversarial Networks", ICML 2018

Fei-Fei Li, Ehsan Adeli, Zane Durante

Slide credit: Justin Johnson



Self-Attention Module

Lecture 9 -

114

Zhang et al, "Self-Attention Generative Adversarial Networks", ICML 2018

Fei-Fei Li, Ehsan Adeli, Zane Durante

Slide credit: Justin Johnson

<u>April 25,</u> 2024